Manage Club Members - Add a Club Member



This guide is essential for anyone involved in managing club memberships, specifically for adding new full dues-paying Lion members. It provides clear, step-by-step instructions for the process, including creating a unique Member ID that tracks an individual's membership history. By following this guide, users can efficiently navigate the Lion Portal and ensure accurate member records, which is crucial for maintaining club organization and communication. Overall, it streamlines the membership addition process, making it easier for club administrators to manage their members effectively.



Tip! This Quick Guide demonstrates how to add a new Lion member who is a full dues paying member.

To add Family Member refer to the "Manage Club Members - Add a Family Member"

To add Student Member refer to the "Manage Club Members - Other Member Types"

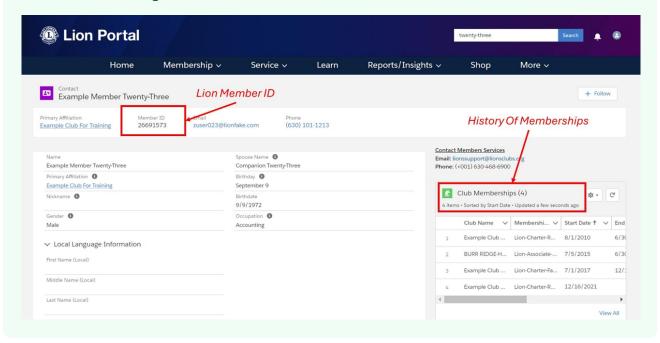
i

Tip! When adding a member to a club the person record is created this person is assigned a "Member ID" sometimes also called a "Lion ID". This identification is unique to the person and remains with them throughout their Lion journey.

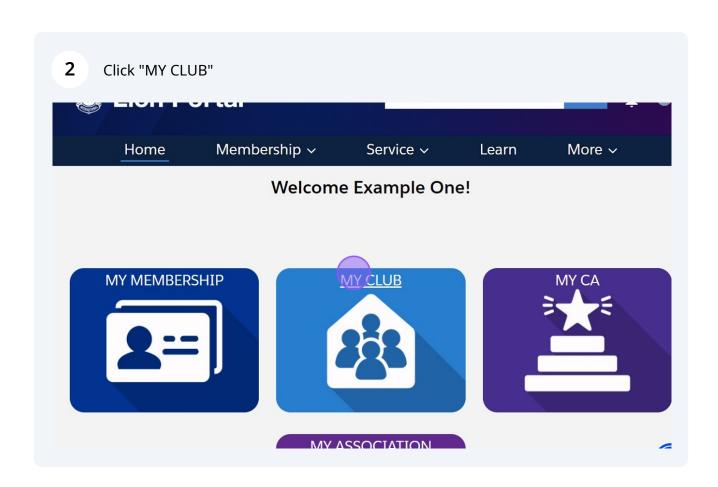
Each time a Member changes there membership relationship a unique history record is created to track the Membership History. These include changes like:

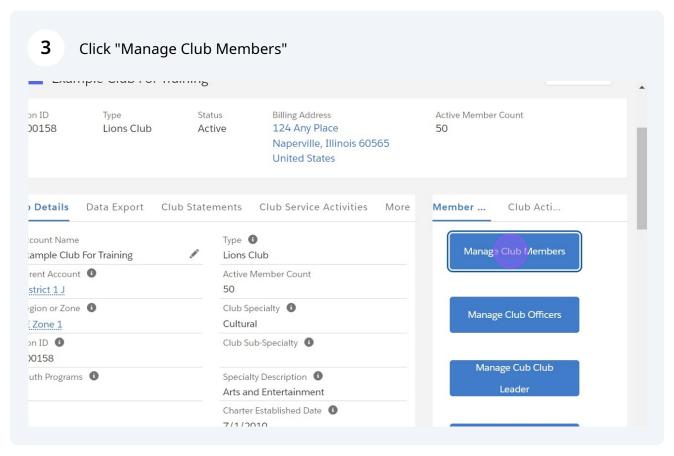
- Regular Membership to Family Membership
- Dropping and then Reinstating or transferring clubs
- Having an association with another Club in addition to your primary club

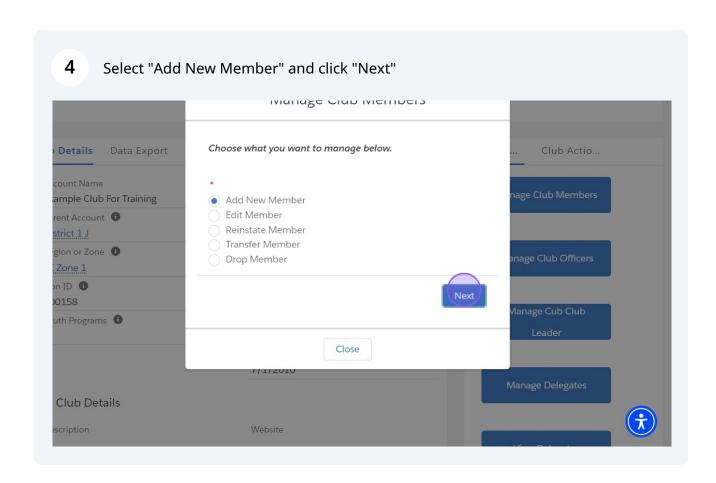
This tracking number looks like: MEMBER#0011943930



1 Sign in to the Lion Portal. <u>lionportal.org</u>







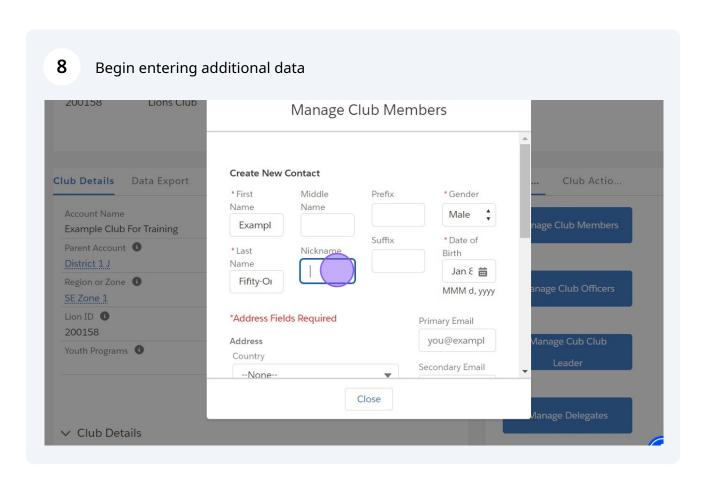
To begin the process enter the required data

6 Click this dropdown. Manage Club Members Please complete fields to begin new membership process **Details** Data Export Club Actio... * First Name * Last Name count Name Fifity-One Example ample Club For Training rent Account 📵 * Date of Birth * Gender * Jan 8, 1988 --None--苗 gion or Zone 🕕 MMM d, yyyy Zone 1 on ID 0158 Search uth Programs 🐧 --None-Male Female Close Non-Binary Prefer Not To Answer Club Details

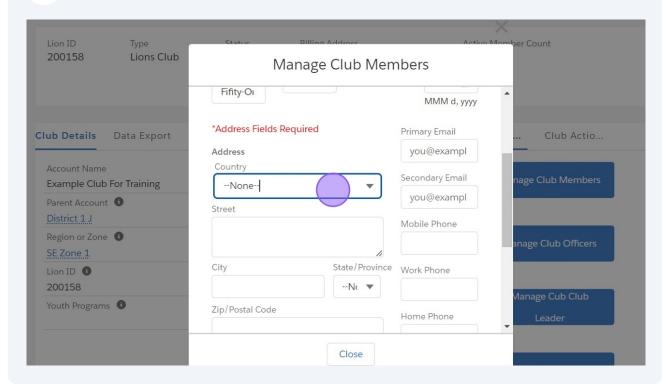


Tip! The system will search to ensure this is not a duplicate. If there are no potential duplicates you will be brought to the enter address step.

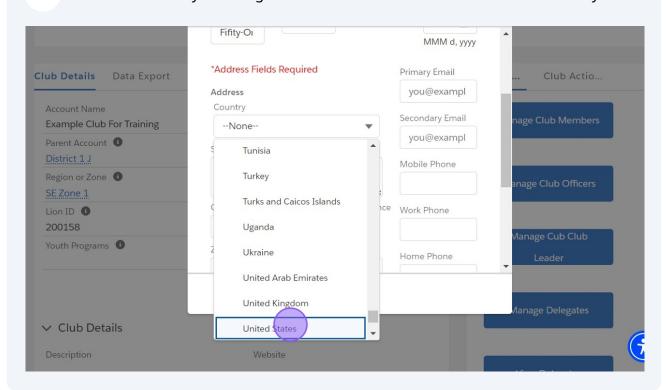
7 Click "Search" Please complete fields to begin new membership process Details Club Actio... * First Name * Last Name count Name Example Fifity-One ample Club For Training ent Account 1 * Date of Birth * Gender * Jan 8, 1988 Male 苗 gion or Zone 🕕 MMM d, yyyy Zone 1 on ID 0158 Previous uth Programs 🗓 Close Club Details



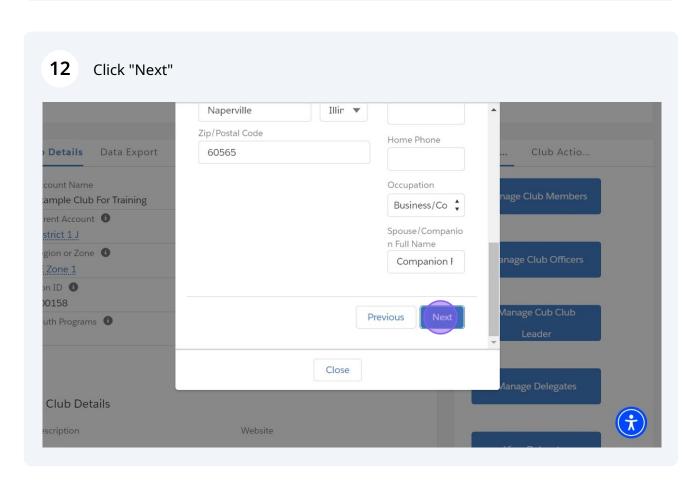
To add the address, first select the country



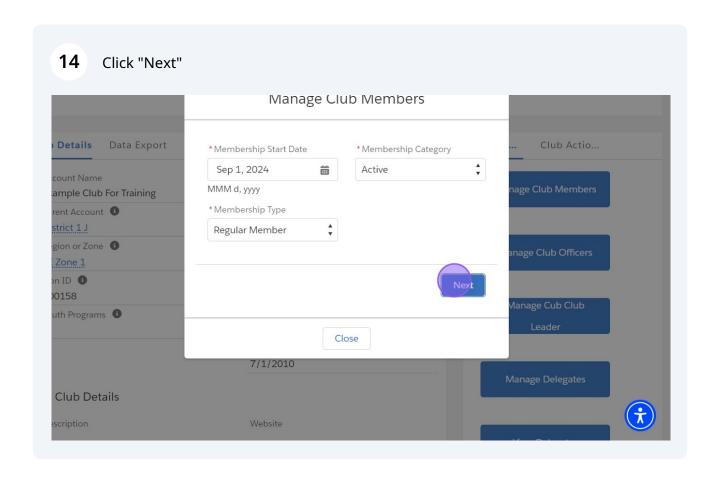
10 Click the "Country" to bring down the list of countries and select the country



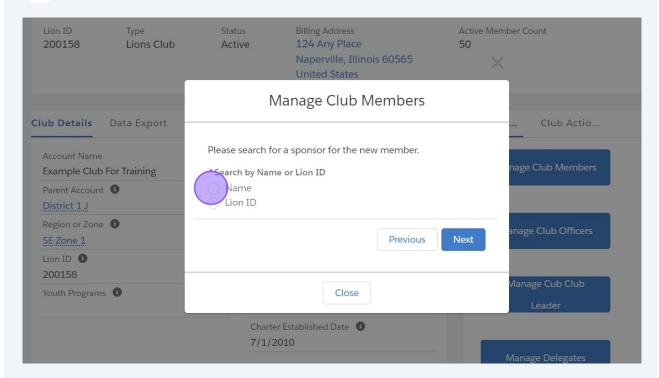
11 enter the additional data for this member ıvııvııvı u, yyyy *Address Fields Required Primary Email ub Details Club Actio... zFiftyone@fa Address Country Secondary Email Account Name **United States** ~ you@exampl Example Club For Training Street Parent Account 1 Mobile Phone 462 Spring Way 630 942-223 Region or Zone ① anage Club Officers SE Zone 1 City State/Province Work Phone Lion ID Naperville Illin ▼ 200158 Zip/Postal Code lanage Cub Club Home Phone Youth Programs 🗓 Close Club Details Description



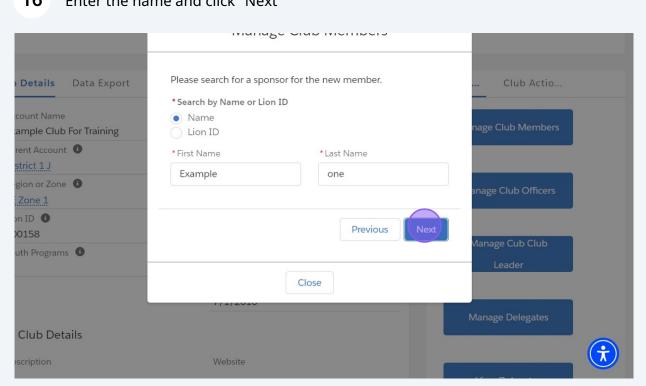
13 Enter the start date of the membership and the "Member Type" Manage Club Members Club Details Data Export Club Actio... * Membership Start Date Sep 1, 2024 繭 Account Name MMM d, yyyy Example Club For Training * Membership Type Parent Account 1 --None--Region or Zone 🕕 SE Zone 1 Lion ID 1 Next 200158 Manage Cub Club Youth Programs 1 Regular Member Close Family Member Leo Lion Member Young Adult Member Club Details Student Member



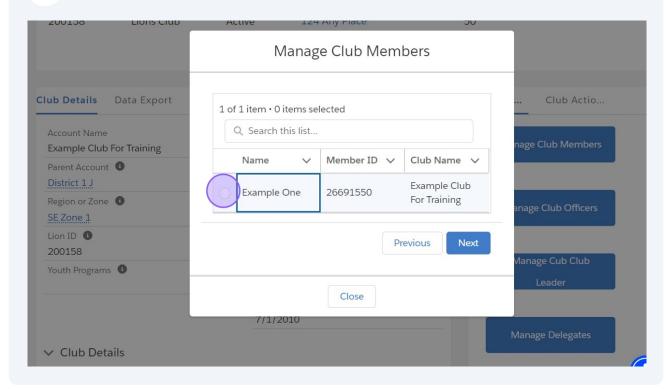
Add the member sponsor. To search for sponsor by name select "Name" and click next



Enter the name and click "Next"

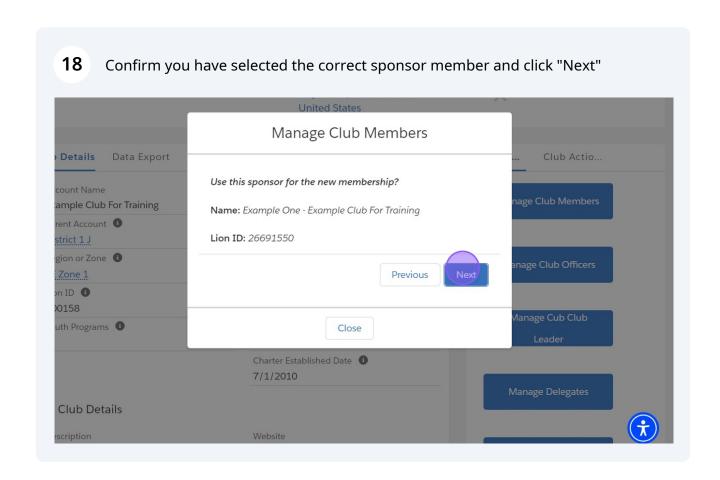


17 Select the member from the list and click "Next"



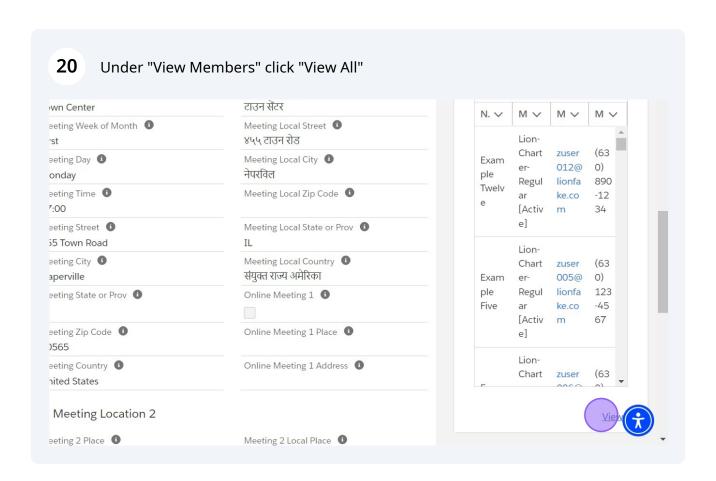


Alert! If this is not the correct sponsor member, click "Previous" to return the the search for sponsor step.



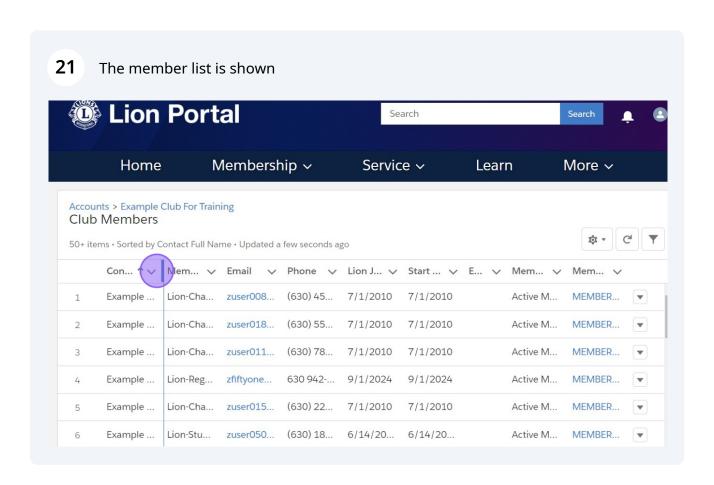
A Green Success message will show at the top of the screen and you are returned to the "Club Details" page

View the Member and there Membership Details

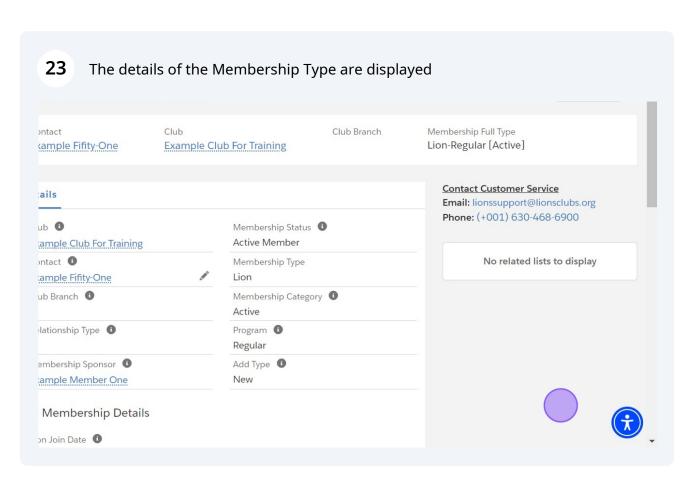


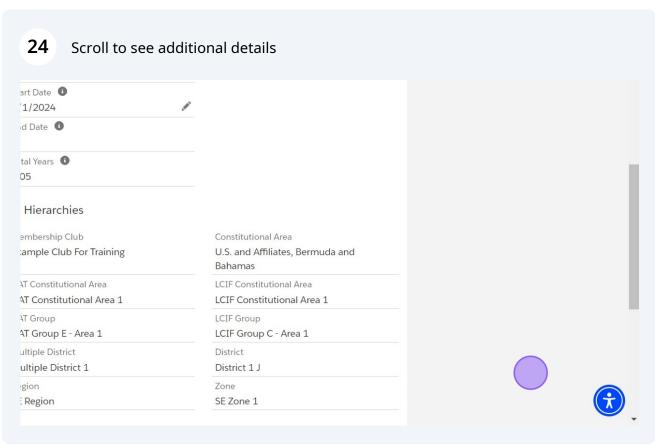


Tip! You can make the columns larger or smaller by clicking and dragging the column as shown below



To view the details of the Membership Type click the blue system identification for 22 this membership Home Membership ~ Service ~ Learn More v counts > Example Club For Training lub Members G)+ items • Sorted by Contact Full Name • Updated a few seconds ago Contact Full Name ↑ Phone 🗸 Lion J... V Start ... 🗸 Mem... ∨ Men Mem... V Email Example Eight zuser008... (630) 45... 7/1/2010 7/1/2010 Active M... M Lion-Cha... Example Eighteen Lion-Cha... zuser018... (630) 55... 7/1/2010 7/1/2010 Active M... Example Eleven Lion-Cha... zuser011... (630) 78... 7/1/2010 7/1/2010 Active M... Example Fifity-One Lion-Reg... 630 942-... 9/1/2024 9/1/2024 Active M. zfiftyone... Lion-Cha... Example Fifteen zuser015... (630) 22... 7/1/2010 7/1/2010 Active M... Example Fifty Lion-Stu... zuser050... (630) 18... 6/14/20... 6/14/20... Active M... Example Five zuser005... (630) 12... 7/1/2010 7/1/2010 Lion-Cha... Active M... Lion-Reg... Active M... Example Forty zuser040... (630) 89... 6/14/20... 6/14/20...





25 Click the link under "Contact" to view the Member Details Club Club Branch Membership Full Type Contact Lion-Regular [Active] **Example Fifity-One Example Club For Training Contact Customer Service** Details Email: lionssupport@lionsclubs.org Phone: (+001) 630-468-6900 × Club 1 **Example Club For Tra** No related lists to display Example Fifity-One Club Branch 1 Relationship Type 🕕 Regular Membership Sponsor 1 Add Type 🕕 Example Member One New Membership Details Lion Join Date 🗓

