

THE NOVA SCOTIA LION

Lions Club International District N2 Nova Scotia Canada

In This Issue	
👺 Lions Memorial Park	Pgs. 1&6
In Memory	Pg. 2
DG'sNewsletter	Pg.3
Highlights & Photo's	Pgs2,4,7,10,
J1,14&15	
Club Standings	Pg. 10
From Activity Reports	Pgs. 12&13
<b>D</b> GO	Pg.16
Best Club Points	Pgs. 8&9

# Vol. 52 No. 1 July/August 2019



#### "In Memory of Deceased Lion's District N2" 2019 2020"

Baddeck: Lion Bill Smith

Sheet Harbour: Lion Brian Smith

Chezzetcook: Lion Cyril Randall (Charter Member)

Windsor: Lion Dave Burgess



Bedford Lions Club President Jamie Harper presents a cheque to Capt. Andrew Konning of the 342 Bedford Lions Royal Air Cadet Squadron during the year end closing banquet. The Lions Club has been supporting 342 Cadets for over 25 years. The money will be used for programs and events for the Squadron.



Lion Gordon McMillan and Lion Carolyn Stoddart present a cheque to Lisa Matte, Regional Director of Diabetes Canada. The money will go to funding programs at the Camp Lion Maxwell Summer Camp for children 7 to 12 with type 1 diabetes. Total donation \$1500.00 The funds were raised during a recent Volunteer Road Toll run by the Bedford Lions Club and cadets from 342 Bedford Lions Royal Air Cadet Squadron at Sunnyside Mall and Sobey's Mill Cove Plaza.

L

I

0

Ν

S



Bedford Lions President Jamie Graduation Ceremonies at the end of

Harper presents a cheque to Charles P. Allen High School Principle Stephanie Bird. The money was used to present 2 Scholarships and 2 Bursaries during the Class of 2019 June.

NOVA SCOTIA DIRECTOR

Milford Station, NS B0N 1Y0

dmaning@ns.sympatico.ca

LIONS FOUNDATION OF CANADA

2250 Hwy #2

902-758-3130

Lion Dave Manning

The Nova Scotia Lion **DISTRICT GOVERNOR** 

**Debbie McGinley** 17 Scott Lane Milford, NS B0N 1Y0 902-758-1927(H) 902-758-5166C) liondebbiemcginley@gmail.com

#### CABINET SECRETARY/TREASURER

Scott MacKenzie **PO Box 102** Musquodoboit Harbour, NS **B0J 2L0** 902-883-7018(C) 902-499-1922(H) lalmarine@bellaliant.net

#### **EDITOR/ADVERTISMENT**

Lion Tracey Carocci 7856 Hwy 201 Lawrencetown Nova Scotia, B0S 1M0 Tel: 902-825-9809 tcarocci6255@hotmail.com 6 Issues published yearly by Lions Clubs International

**Digby & Area Lions Club** Regular Meeting 4th Wed. 6:30 Smith's Cove Fire Hall 43 North Old Post Rd KL Edward McCormick 902-467-4112 Sec. William McCormick 902-467-3754 Visitation: Lion Gerry 467-3671

#### Lawrencetown & **District Lions Club**

1st Tuesday - Supper 3rd Tuesday - Business Both 6:30 pm Legion Hall (Side Entrance) Secretary 902-824-3880

**Baddeck Lions Club** 1st Thursday **Directors Meeting** 2nd Thursday Dinner Meeting 6:30 pm Greenwood United Church Twinning St., Baddeck





**SPRYFIELD** LIONS CLUB 2nd and 4th Tuesdays 7:00 pm No Dinner Meetings Lions Den 111 Drysdale Rd. Secretary 902-475-1878

**Nova Scotia Lion** Page 2 July / August 2019 2019



**District Governor Debbie McGinley** 

**District N2** 

17 Scott Lane, Milford, NS, B0N 1Y0 (H) 902-758-1927 (C) 902-758-5166



Fellow Lions of District N2,

I would like to start the year by giving you my Mission Statement: To encourage Lions to "Be The Change" within themselves and their clubs so that we are able to do more, be more and serve more in our communities.

I am extremely fortunate to have such a great team of Lions working with me this year. We are all hear to serve you. We are looking forward to working with our fellow Lions throughout the District and providing even more service within our communities.

I am asking Lions to communicate often with your fellow Lions. Inform them of changes. Keep every single Lion in the loop because change is uncomfortable for people who don't know what's going on. Call meetings, send out memos and maintain a general openness with your members. I'm asking that you set goals with your team. Promote productivity and establish within your fellow Lions an interest in the organization's future by meeting with them, setting SMART goals and brainstorming ways to achieve those goals.

Call your fellow Lions to action. Encourage them to join in on the change so they can continue to be a strong part of the diverse future in Lions. Avoid scaring them but establish a sense of urgency. We need to keep our Lions family in the fold.

Understand what is expected of you, whether you are a member or a team leader, make others aware of your expectations. Learn something new about your fellow Lion. What motivates them? What do THEY want to change. Help them Be The Change.

Lions, I am here to serve you. I look forward to seeing and hearing all the great things you are doing throughout the District.

DG Debbie McGinley

Sackville NS Lions Club 101 Old Beaverbank Rd. Meets 2nd & 4th Mondays-7:00 pm 4th Monday - Dinner Meeting 72 Hrs Notice 902-461-0305 Home club of PID Jim Sherry KL: Peter Wilde

## LIOUSDALE LIONS CLUB

1st Thursday 7:00PM-Board 2nd Thursday 7:00PM-Regular Lions Den - Whiteside Rd. Secretary 902-345-2967

#### WHYCOCOMAGH & AREA LIONS CLUB Meetings

1st & 3rd Wednesday 7:00 Whycocomagh Education Centre 24 hours notice on visitations 902-756-2764

**SPRINGHILL** 

### LOCKEPORT & AREA LIONS CLUB

Meetings 1st & 3rd Mondays 3rd Monday - Supper Meeting 7:30 p.m. - 72 hrs notice KL Perley MacKenzie Sec. Eugene Scott 902-656-2580

### ST. PETER'S AREA LIONS CLUB

2nd & 4th Mondays Lions Hall - 39 Lions Ave Chris O'Brien 902-227-8169

Port Williams & Dist Lions Club 1st Wed. - Business 7:00 pm 3rd Wed. - Supper 7:00 pm 72 hrs Notice Required Lions Den - Community Centre 1045 Main St. (Hwy 358) Sec. Brian Tupper 902-542-3432

Meteghan Lions Club 1st & 3rd Wednesdays Both Business Pres. Robert Maillet Sec. Jeannine Maillet 902-645-2600

#### NEW MINAS & DISTRICT LIONS CLUB

2nd & 4th Tuesdays 6:30 p.m. New Minas 9489 Louis Millet Community Complex B4N 3G3 Sec. Shirley Reid 902-678-6212 No Dinner Meeting 4th Tues.

Jhon Pazimo who is a refugee from South America that came to live in Springhill with his family. He is pictured with his interpreter Christiane Raymond. He is in Grade 11 and his brother is in Grade 6. The family were recipients of Sprinhill Lions Club school supplies/bookbag program and food boxes.

Lion Christine MacNeil and her son Joey MacNeil as they hold some of the fresh produce they received from local farms.

> THE ONES WHO ARE CRAZY ENOUGH TO THINK THEY CAN CHANGE THE WORLD ARE THE ONES THAT DO

#### ANTIGONISH LIONS CLUB

1st & 3rd Tuesdays 7:00 p.m. Lions Den 13 Highland Drive Ext. KL Hope Bryden Sec. David Stroud 902-863-6038

## HUBBARDS AREA LIONS CLUB

2nd Mon.-Business - 7:00 p.m. 4th Mon.-Business - 7:00 p.m. President: William Burns 902-717-0163 Secretary: Lisa Lane

### HANTSPORT & DISTRICT LIONS CLUB

Business 1st Wed. 7:00 p.m. Dinner 3rd Wed. 7:00 p.m. St. Andrew's Anglican Church Hall Chittick Ave. Hantsport 72 hours Notice Phone 902-679-3522

Riverport Community Center 70 LaHavre Rd. (take Hwy # 332) 1st & 3rd Tuesday at 7:00 pm KL William Leighton 902-634-1948

**RIVERPORT & DISTRICT** 

**LIONS CLUB** 

Nova Scotia Lion Page 4 July / August 2019

## **Yarmouth Lions Club**



Meets 1st & 3rd Thursdays 6:30 p.m. Both Dinner Meetings (72 hours notice required)

President David Ernst Visitation Chair Secretary Dave Grantley Ivan Doucette 902-742-8181 902-742-2126



#### Compliments of TRURO & DISTRICT LIONS CLUB

1100 Prince Street

2nd Friday - Dinner 4th Friday - Meeting 7:00 pm - Lions Den

President Shirley Wilson 902-895-9195 Secretary Janie Daye 902-897-2548



Whycocomagh and Area Lions Club sponsored the Whycocomagh Summer Festival Parade and Pork Chop Barbeque.






St. Margarets Bay Lions presented a cheque for \$6000 to Dave Manning at the District Governors Organizational Meeting in Milford for the sponsor of a Canine Vision Canada Seeing eye dog.



NEW GERMANY & AREA LIONS CLUB 2nd Wednesday - Dinner 6:30 pm 4th Wednesday-BOD & Business Anglican Church Hall 5311 Hwy. #10 4 Days Notice

#### BARRINGTON AREA LIONS CLUB

Meets 2nd & 4th Wednesdays at Lions Community Hall 7:30 p.m. Both Dinner Meetings Secretary– Robert Hopkins 902-637-7227(C)



#### AYLESFORD & DISTRICT LIONS CLUB 2160 Hwy 1, Auburn, NS 902-847-9374



King Lion George Mapplebeck Sec. Violet Mapplebeck 902-823-3023 Visitation Lion George Mapplebeck 902-582-3023

**CANNING DISTRICT LIONS CLUB** 



2nd & 4th Tuesday - 6:30 p.m. 2nd Tuesday Dinner Meeting Canning Lions Hall 72 hours prior notice

## LAKE ECHO LIONS CLUB

3168 Hwy #7, Lake Echo **Home To Lake Echo Lioness** Home Club of PCST John Macfie Home Club of PDG Sharon Dykman Meetings 1st & 3rd Thursdays 7:30 KL Kipper Summers 902-266-5454 Secretary PDG Lion Sharon Dykman



## **MUSQUODOBIT VALLEY**

LIONS CLUB 2nd Wednesday 7:00 p.m. 4th Wednesday 7:00 p.m. SUPPER **King Lion Al Blades** 902-384-2277 Secretary Gerry Walker Bicentennial 902-384-2183 Theatre gdwalker@ns.sympatico.ca



72 Hours

# Notice

**LIONS CLUB** Campbell's Cole Harbour Senior Citizens Club 16 Circassion Dr Home Club of PCC J.J. O'Reilly **PDG Peter Giffin** 

**COLE HARBOUR** 

#### **ST. MARY'S DISTRICT**

#### **LIONS CLUB**

**Both Dinner Meetings** 2nd & 4th Thursdays 7:00 pm Lions Hall 7996 Rte #7 Sherbrooke 72 hours notice 902-522-2949

#### **PICTOU& AREA LIONS CLUB**

2nd & 4th Wednesday 7:00 pm **No Dinner Meetings Pictou Community New Horizons** 14 Kempt Rd. Pictou

#### **Preston & Area Lions Club**

East Preston Rec. Centre 24 Brooks Drive 1st & 3rd Tuesday 7:00pm **KL Ann Diggs** 902-435-7208 Sec. Lesley Hinds-Colley 902-435-1196



**COLDBROOK & DISTRICT LIONS CLUB** 



902-679-8304

Huntington Hayes Recreation Centre 2nd & 4th Wednesday - 7:00 pm **Require 48 Hours Notice** HOME CLUB OF **PDG Wayne Little** Secretary Karen Clarke President John Barrett 902-538-8402

### **Compliments of KINGSTON LIONS CLUB**

1482 Veterans Lane Dinner Meetings 1st and 3rd Mondays 6:30 Home Club to PCST PCC Bob Lyle

KING LION Alice Neiley 1461 Bridge St. Kingston, NS, B0P 1R0 902-848-6225

SECRETARY Lion Ronald Osmond 135 Willow Ave. Meadowvale, NS, B0P 1R0 902-765-3063







## **WOLFVILLE & HANTSPORT**









Lions Vernon, Bob and Stan present \$1500 cheque to Store Manager Howie for Can. Tire's Jump Start program.

## **STELLARTON**



Lions Diana and Rod collecting donations at the road toll



Lions Diana and Stan waiting for next car at road toll

#### **Bedford Lions Club**

LeBrun Centre, 36 Holland Ave., Bedford Phone: 902-835-0862 1st Business & 3rd (Dinner) Thursday—7 pm Dinner Meetings Club Jan. Feb. March 3rd Thursday only.



President Jamie Harper harper@smallducks.com

Secretary: Martin Forshaw mforshaw1@yahoo.com

## EASTERN PASSAGE COW BAY LIONS CLUB

65 Hornes Road 1st Monday - Business – 7:00 p.m. 3rd Monday - Dinner - 7:00 p.m. Home Club of PDG Rhonda Trickett & PCC Peter Reid

President: PCC Peter Reid 902-463-8910 Secretary: PDG Rhonda Trickett 902-463-8910

## **Club Point Standings for the Month of July 2019**

Beldex.         0        0         0         0 <th></th> <th></th> <th><u>iup</u></th> <th></th> <th>int s</th> <th>1</th> <th>-</th> <th></th> <th></th> <th></th> <th></th> <th></th> <th></th> <th></th> <th>2015</th> <th></th> <th></th> <th></th> <th>1</th>			<u>iup</u>		int s	1	-								2015				1
Cake Train         0        0         0         0	ZONE 1	TOTAL	1	2	3	4	5	6	7	8	9	10	11	12	13	14	15	16	TOTAL
Gines Bay         i         D        D         D         D<			-		-	-		-		-		-					-		740
Inverymenty000				-	-	-		-		-		-					-	-	
Solver         C         0 <td></td> <td></td> <td>-</td> <td></td> <td>-</td> <td></td> <td></td> <td>-</td> <td></td> <td></td> <td></td> <td>-</td> <td></td> <td></td> <td></td> <td></td> <td>-</td> <td></td> <td></td>			-		-			-				-					-		
wither         wither<			-		-	-	-		-	-	-	-	-	-		-	-		
Cohir 2         Tarki         1         2         3         4         5         6         7         8         9         10         11         12         13         14         15         16         17          Algebrain         0		-	-	-	-	-	-	-	-	-	-	-	-		-	-	-	-	
Andegench         E         No         25         0        0         0		÷		-						-		-					-		
Chento         O        O         O         O <td></td> <td>440</td>																			440
instandem         I         O        O         O         O<						-	-	-		-	-	-				-	-		215
St. Mary         0        0         0         0 </td <td></td> <td></td> <td></td> <td></td> <td>-</td> <td>-</td> <td>-</td> <td></td> <td></td> <td>-</td> <td></td> <td></td> <td></td> <td></td> <td></td> <td>-</td> <td>-</td> <td></td> <td>0</td>					-	-	-			-						-	-		0
Six Petery         O        O         O         O					-	-				-		-					-	-	0
Conte An         TOTAL         1         2         3         4         5         6         7         8         6         10         11         12         13         44         15         16         10         11         12         13         44         15         16         150         160         150         150         150         150         150         150         150         150         160         160         160         160         160         160         160         160         160         160         160         160         160         160         160					-	-	-	-	-	-		-	-	-	-		-		0
Anthent         0 </td <td></td> <td>Ŷ</td> <td>-</td> <td></td> <td>-</td> <td>-</td> <td></td> <td></td> <td></td> <td></td> <td></td> <td>÷</td> <td>-</td> <td></td> <td></td> <td>-</td> <td>-</td> <td>-</td> <td>TOTAL</td>		Ŷ	-		-	-						÷	-			-	-	-	TOTAL
Octor         O        O         O         O			0	_	-														515
Partshorn         0        0         0         0<											-	-							0
Springhill 2011         0         00         100         120         00         100         11         120         00        00		0	0		0	0		0		0	0	0	0			0	0	0	0
CONE 3D         TOTA         1         2         3         4         5         6         7         8         9         10         11         12         13         14         15         16         Total           Rheer, John         0 <t< td=""><td>Springhill 2011</td><td>0</td><td>50</td><td>200</td><td>25</td><td>0</td><td>0</td><td>100</td><td>25</td><td>0</td><td>0</td><td>50</td><td>0</td><td>120</td><td>0</td><td>0</td><td>50</td><td>0</td><td>620</td></t<>	Springhill 2011	0	50	200	25	0	0	100	25	0	0	50	0	120	0	0	50	0	620
Shoar John         0		TOTAL	1	2		4	5	6		8	9	10	11			14		16	TOTAL
Selfelerin         0	Pictou	0	0	0	0	0	0	0	0	0	0	0	0	0	0	0	0	0	0
Tatamaguche         0 <th< td=""><td>River John</td><td>0</td><td>0</td><td>0</td><td>0</td><td>0</td><td>0</td><td>0</td><td>0</td><td>0</td><td>0</td><td>0</td><td>0</td><td>0</td><td>0</td><td>0</td><td>0</td><td>0</td><td>0</td></th<>	River John	0	0	0	0	0	0	0	0	0	0	0	0	0	0	0	0	0	0
ZONE 4         OTAL         1         2         3         4         5         6         7         8         9         10         11         12         13         14         15         16         TOT           Entred         0         150         0         50         0 </td <td>Stellarton</td> <td>0</td> <td>60</td> <td>200</td> <td>25</td> <td>0</td> <td>0</td> <td>0</td> <td>25</td> <td>0</td> <td>0</td> <td>0</td> <td>20</td> <td>120</td> <td>0</td> <td>0</td> <td>50</td> <td>0</td> <td>480</td>	Stellarton	0	60	200	25	0	0	0	25	0	0	0	20	120	0	0	50	0	480
Chargetoxix         0        0         0	Tatamagouche	0	0	0	0	0	0	0	0	0	0	0	0	0	0	0	0	0	0
Inferied         0         10         0         2         0		TOTAL		_															TOTAL
Meter         0         10         0 <td></td> <td>-</td> <td></td> <td></td> <td></td> <td>-</td> <td></td> <td></td> <td></td> <td>-</td> <td></td> <td>-</td> <td></td> <td></td> <td></td> <td></td> <td>-</td> <td></td> <td>0</td>		-				-				-		-					-		0
Mage, Hair         O <tho< th=""> <tho< th=""> <tho< t<="" td=""><td></td><td></td><td></td><td></td><td></td><td>-</td><td></td><td>-</td><td></td><td>-</td><td></td><td>-</td><td></td><td></td><td></td><td></td><td></td><td>-</td><td>285</td></tho<></tho<></tho<>						-		-		-		-						-	285
Mane, Val.         0         50         50         70         75         0         0         0         20         120         10         0						-		-		-	-							-	235
Sheet Harbour         0         50         0         0         2         0         0         2         0											-	-							50
Shubensade         0         100         20       <							-					-				-			420
Turo         0         150         450         75         0         0         550         10         11         12         13         450         16         170          Canning         0         0         150         0         0         0         150         101         111         131         140         155         160         101         111         131         150         160         150         100         12         130         400         150         100         12         100         12         100         12         100         12         100         100         25         0        <		-			-			-		-		-		-			-	-	375
ZONE 5         TOTAL         1         2         3         4         5         6         7         8         9         10         11         12         13         14         15         16         TOTAL           Hantsport         0         330         400         25         0						-		-		-		-					-	-	470
Cannan         O <td></td> <td></td> <td>150</td> <td></td> <td>-</td> <td></td> <td></td> <td></td> <td></td> <td>990</td>			150											-					990
Hanksport         0         100         25         0         0         0         50         40         0         50         0         0         50         0																			TOTAL
New Minas         0         100         25         100         0         100         25         0						-				-		-	-		-				175
Pert Williams         O         100         125         0						-	-			-				-					830
Windsor         0         10         0         0         20         20         0         0         22         240         0         0         560         0         750           ZONE 6         TOTAL         1         2         3         4         5         6         7         8         9         10         11         12         13         14         15         16         TOTAL           Avlesford         0 </td <td></td> <td></td> <td></td> <td></td> <td></td> <td></td> <td>-</td> <td></td> <td></td> <td>-</td> <td>-</td> <td></td> <td></td> <td></td> <td>-</td> <td></td> <td></td> <td></td> <td>940</td>							-			-	-				-				940
Workline         O         110         300         02         50         40         50         40         300         0         50         40         50         50         40         50         50         40         50         50         40         50         50         40         50         50         40         50         50         40         50         50         40         50         50         40        <			-			-		-		-		-		-			-	-	245
ZONE 6         TOTAL         1         2         3         4         5         6         7         8         9         10         11         12         13         14         15         16         TOTAL           Barvick         0         0         0         25         0         0         25         0												-							635
Andesford         0			110			-		-		-	-		-		-	-			760
Berwick         0         0         25         0         0         25         20         0			1																TOTAL
Coldbrook         0         140         0         25         0         0         50         40         120         0         0         50         0         1           Kenville         0 <td></td> <td></td> <td>-</td> <td></td> <td></td> <td></td> <td></td> <td>-</td> <td></td> <td>-</td> <td>-</td> <td>-</td> <td></td> <td></td> <td></td> <td></td> <td></td> <td></td> <td>50</td>			-					-		-	-	-							50
Kanthile         0         0         0         0         0         0         0         2         240         0				-		-				-	-					-	-		135
Kingson         0         170         250         170         0         0         170         170         0						-	-	-		-	-		-		-	-		-	
ZONE 7         TOTAL         0																			
Annapolis Royal         0         100         350         25         0         0         75         25         0																			
Bridgetown         0         0         0         0         0         0         0         0         20         240         <																			
DeepEroxWaldec         0         120         200         25         0         0         250         0         0         50         20         0         0         50         20         0         0         220         300         0         0         0         0         220         300         0         0         0         0         0         0         220         300         0						-		-		-				-			-	-	
Didby         0         50         250         0         0         25         0         0         20         20         30         0         0         0         0         0         0         0         0         0         0         0         0         0         0         0         0         25         0         0         0         50         30         300         20         0					-	-	-			-	-	-				-	-		470
Lawrencetown         0         80         200         25         0         0         50         50         80         00         50         0         11           Middleton         0         11         2         3         4         5         6         7         8         9         10         11         12         13         14         15         16         TOTAL           Barrington         0         0         0         0         50         100         0						-	-	-		-	-			-					645
Middleton       0       110       300       25       0       0       40       20       240       0       0       50       0       70         ZONE 8       TOTAL       1       2       3       4       5       6       7       8       9       10       11       12       13       14       15       16       TOT         Barrington       0		-			-	-		-		-							-	-	810
ZONE 8         TOTAL         1         2         3         4         5         6         7         8         9         10         11         12         13         14         15         16         TOTAL           Meregnan         0         50         250         25         0         400         0         25         0								-			-								790
Barrington         0		÷.																	TOTAL
Meteghan         0         50         25         0         400         0         25         0         0         50         40         300         0			0																450
Pubnico         0 </td <td></td> <td>0</td> <td></td> <td>1150</td>		0																	1150
Yarmouth         0         0         250         25         0         0         125         25         0         0         0         300         0         0         0         0         722           ZONE 9         TOTAL         1         2         3         4         5         6         7         8         9         10         11         12         13         14         15         16         TOTAL           Bridgewater         0         120         300         0																			0
ZONE 9         TOTAL         1         2         3         4         5         6         7         8         9         10         11         12         13         14         15         16         TOTAL           Bridgewater         0         120         300         0         0         0         25         0         0         40         20         60         40         0		0	0	250	25	0	0	125	25	0	0	0	0	300	0	0	0	0	725
CBNRC         0 <td></td> <td>TOTAL</td> <td></td> <td></td> <td></td> <td>4</td> <td>5</td> <td></td> <td></td> <td>8</td> <td>9</td> <td>10</td> <td>11</td> <td></td> <td>13</td> <td>14</td> <td>15</td> <td>16</td> <td>TOTAL</td>		TOTAL				4	5			8	9	10	11		13	14	15	16	TOTAL
Liverpool         0	Bridgewater	0	120	300	0	0	0	0	25	0	0	40	20	60	40	0	0	0	585
Lockport         0<	CBNRC	0	0	0	0	0	0	0	0	0	0	0	0	0	0	0	0	0	0
Mahone Bay         0         120         0         25         100         100         0         25         0         0         50         0         300         0         0         50         0         77           New Germany         0         0         350         0         200         0	Liverpool	0	0	0	0	0	0	0	0	0	0	0	0	0	0	0	0	0	0
New Germany         0         0         350         0         200         0	Lockport	0	0	0	0	0	0	0	0	0	0	0	0	0	0	0	0	0	0
Riverport         0         0         200         25         0         0         25         0         <	Mahone Bay	0	120	0	25	100	100	0	25	0	0	50	0	300	0	0	50	0	770
Shelburne         0	New Germany	0	0	350	0	200	0	0	0	0	0	0	0	300	0	0	0	0	850
ZONE 10         TOTAL         1         2         3         4         5         6         7         8         9         10         11         12         13         14         15         16         TOTAL           Arm/Fair/Rock         0         120         300         0         0         150         0         0         0         0         20         60         0         0         50         0         68           Beaverbank-Kinsac         0         0         140         150         25         0         500         0         0         0         0         20         60         0         50         0         88           Bedford         0         140         150         25         0         0         125         0         0         0         40         60         0         50         0         55           Dalhousie Campus         0<	Riverport	0	0	200	25	0	0	0	25	0	0	0	20	0	0	0	-	0	250
Arm/Fair/Rock         0         120         300         0         0         150         0         0         0         0         20         60         0         0         50         0         68           Beaverbank-Kinsac         0         0         100         25         0         500         0         0         0         0         20         180         0         0         50         0         85           Bedford         0         140         150         25         0         0         125         0 <td></td> <td></td> <td>0</td> <td></td> <td>-</td> <td>0</td> <td></td> <td>0</td> <td></td> <td>0</td> <td>0</td> <td>-</td> <td>0</td> <td></td> <td></td> <td>0</td> <td></td> <td>-</td> <td>0</td>			0		-	0		0		0	0	-	0			0		-	0
Beaverbank-Kinsac         0         0         100         25         0         500         0         0         0         0         20         180         0         0         50         0         855           Bedford         0         140         150         25         0         0         125         0																			TOTAL
Bedford         0         140         150         25         0         0         125         0         0         0         40         60         0         0         50         0         55           Dalhousie Campus         0		0	120		0	-		-	0									-	680
Dalhousie Campus         0		0	0	100	25		500		0			0		180				-	855
Fall River         0												-							550
Hubbards         0         0         0         25         0         0         25         0         0         50         0 <th< td=""><td></td><td></td><td></td><td></td><td>-</td><td>-</td><td>-</td><td>-</td><td></td><td>-</td><td></td><td>-</td><td></td><td></td><td></td><td></td><td>-</td><td>-</td><td>0</td></th<>					-	-	-	-		-		-					-	-	0
Sackville         0         150         0         25         0         100         0         25         0         0         50         40         0         0         0         50         0         40           Spryfield         0         100         200         0 <t< td=""><td></td><td></td><td>-</td><td>-</td><td>-</td><td>-</td><td></td><td>-</td><td></td><td>-</td><td></td><td>-</td><td></td><td></td><td></td><td></td><td>-</td><td>-</td><td>0</td></t<>			-	-	-	-		-		-		-					-	-	0
Spryfield         0         100         200         0         0         0         0         0         0         30         20         300         50         0         50         0         73           St Margaret's Bay         0         120         0         0         0         0         25         0         0         0         20         120         0         0         50         0         50         0         31           ZONE 11         TOTAL         1         2         3         4         5         6         7         8         9         10         11         12         13         14         15         16         TOT           Cole Harbour         0						-		-		-							-	-	100
St Margaret's Bay         0         120         0         0         0         0         25         0         0         0         20         120         0         0         50         0         31           ZONE 11         TOTAL         1         2         3         4         5         6         7         8         9         10         11         12         13         14         15         16         TOT           Cole Harbour         0																			400
ZONE 11         TOTAL         1         2         3         4         5         6         7         8         9         10         11         12         13         14         15         16         TOT           Cole Harbour         0 <t< td=""><td></td><td></td><td></td><td></td><td></td><td>-</td><td></td><td>-</td><td></td><td>-</td><td></td><td></td><td></td><td></td><td></td><td></td><td></td><td>-</td><td>730</td></t<>						-		-		-								-	730
Cole Harbour         0 <t< td=""><td></td><td></td><td></td><td></td><td></td><td></td><td></td><td></td><td></td><td></td><td></td><td></td><td></td><td></td><td></td><td></td><td></td><td>-</td><td>315</td></t<>																		-	315
Dartmouth         0																			TOTAL
EasternPas/Cow Bay         0         140         300         25         0         0         25         0         0         50         20         180         90         0         50         0         86           Lake Echo         0         0         200         0         50         0         125         0         0         0         50         0         50         69         69         0         50         0         69			-		-	-	-		-	-	-	-	-			-			50
Lake Echo 0 0 200 0 50 0 125 0 0 0 20 240 30 0 50 0 69								-			-		-				-	-	0
																			860
<u> Preston   0 0 0 0 0 0 0 0 0 0 0 0 0 0 0 0 0 0 </u>			-		-					-		-						-	695
	Preston	0	0	0	0	0	0	0	0	0	0	0	0	0	0	0	0	0	0

Nova Scotia Lion Page 8 July / August 2019 2019

## **Club Point Standings for the Month of August 2019**

Date         Diff         Diff <thdiff< th="">         Diff         Diff         <thd< th=""><th></th><th></th><th></th><th></th><th></th><th></th><th></th><th><u>s ior</u></th><th></th><th></th><th></th><th></th><th></th><th></th><th></th><th></th><th></th><th></th><th></th></thd<></thdiff<>								<u>s ior</u>											
Cale frainCale of a bit and a	ZONE 1	TOTAL	1	2	3	4	5	6	7	8	9	10	11	12	13	14	15	16	TOTAL
Biese Mathem         B         <		740											20						
<tt>bern Musicherbern Musicher<td>Cabot Trail</td><td>0</td><td></td><td></td><td></td><td></td><td></td><td></td><td></td><td></td><td></td><td></td><td></td><td></td><td></td><td></td><td></td><td></td><td>0</td></tt>	Cabot Trail	0																	0
Schere	Glace Bay	0		200									20						220
Schere	New Waterford	0																	0
<tt>Wheee or any and a set of the set o</tt>																			0
CNDC 2CNDC 3II <th< td=""><td></td><td></td><td></td><td>100</td><td>25</td><td></td><td></td><td></td><td></td><td></td><td></td><td></td><td>30</td><td></td><td></td><td></td><td></td><td></td><td></td></th<>				100	25								30						
NameN			1			4	5	6	7	0	0	10		10	12	1/	15	16	
CanadyCana						- 4	5	0		0		10		12	13	14	15	10	
LonzahaII </td <td></td> <td>-</td> <td></td> <td></td> <td>25</td> <td></td> <td></td> <td></td> <td></td> <td></td> <td></td> <td>10</td> <td></td> <td></td> <td></td> <td></td> <td></td> <td></td> <td></td>		-			25							10							
Si. Marés DensitySi. Marés Densi				200					25		20	10	40						
Si, Payer         Si         No         No        No        No         <																			
CONE 3ATOPALII <th< td=""><td></td><td></td><td></td><td></td><td></td><td></td><td></td><td></td><td></td><td></td><td></td><td></td><td></td><td></td><td></td><td></td><td></td><td></td><td></td></th<>																			
ArcherArch		0																	0
Obted         0         -         -         -         -         -         -         -         -         -         -         0 <td>ZONE 3A</td> <td>TOTAL</td> <td>1</td> <td>2</td> <td>3</td> <td>4</td> <td>5</td> <td>6</td> <td>7</td> <td>8</td> <td>9</td> <td>10</td> <td>11</td> <td>12</td> <td>13</td> <td>14</td> <td>15</td> <td>16</td> <td>TOTAL</td>	ZONE 3A	TOTAL	1	2	3	4	5	6	7	8	9	10	11	12	13	14	15	16	TOTAL
Parabon         0         -        -         -         - </td <td>Amherst</td> <td>515</td> <td></td> <td></td> <td></td> <td></td> <td></td> <td></td> <td>25</td> <td></td> <td></td> <td></td> <td>40</td> <td></td> <td></td> <td></td> <td></td> <td></td> <td>580</td>	Amherst	515							25				40						580
Parabon         0         -        -         -         - </td <td>Oxford</td> <td></td>	Oxford																		
Sacanya         Carbon         D <thd< th="">         D         D         <t< td=""><td></td><td></td><td></td><td></td><td></td><td></td><td></td><td></td><td></td><td></td><td></td><td></td><td></td><td></td><td></td><td></td><td></td><td></td><td></td></t<></thd<>																			
CDNC 300CDNC 40CDNC 40CDNC 400CDNC 400					25				25			50	40						
Picou         Picou <th< td=""><td></td><td></td><td>4</td><td>0</td><td></td><td></td><td>-</td><td>0</td><td></td><td>0</td><td>0</td><td></td><td></td><td>40</td><td>40</td><td>4.4</td><td>45</td><td>40</td><td></td></th<>			4	0			-	0		0	0			40	40	4.4	45	40	
Now JointNow Joint <td></td> <td></td> <td></td> <td>2</td> <td>3</td> <td>4</td> <td>5</td> <td>6</td> <td>(</td> <td>8</td> <td>9</td> <td>10</td> <td>11</td> <td>12</td> <td>13</td> <td>14</td> <td>15</td> <td>16</td> <td></td>				2	3	4	5	6	(	8	9	10	11	12	13	14	15	16	
Shellaroom4804804804804567289903070 <t< td=""><td></td><td></td><td></td><td></td><td></td><td></td><td></td><td></td><td></td><td></td><td></td><td></td><td></td><td></td><td></td><td></td><td></td><td></td><td></td></t<>																			
Tatana CANCETatana CANCETot		-																	
CONE 4DI ADI A <th< td=""><td>Stellarton</td><td>480</td><td></td><td>200</td><td>25</td><td></td><td></td><td></td><td>25</td><td></td><td>25</td><td>50</td><td>30</td><td></td><td></td><td></td><td></td><td></td><td>835</td></th<>	Stellarton	480		200	25				25		25	50	30						835
CONE 4DI ADI A <th< td=""><td>Tatamagouche</td><td>0</td><td></td><td></td><td></td><td></td><td></td><td></td><td></td><td></td><td></td><td></td><td></td><td></td><td></td><td></td><td></td><td></td><td>0</td></th<>	Tatamagouche	0																	0
Chargetooxh         0         -        -         -			1	2	3	4	5	6	7	8	9	10	11	12	13	14	15	16	
Ending283-23340340-340Mag, 14n420351-351Mag, 14n42020351- <td></td> <td>. •</td> <td></td> <td></td> <td></td> <td></td> <td></td> <td></td> <td></td>												. •							
Milleri         23          25          75         70		-	-		25		-						30						
Mage, Name, N									25			EO	30						
Mag, Val         440         Image         Image <t< td=""><td></td><td></td><td></td><td> </td><td>25</td><td>   </td><td></td><td>  </td><td>25</td><td></td><td></td><td>50</td><td></td><td> </td><td></td><td></td><td> </td><td></td><td></td></t<>					25				25			50							
Sheet Hahoar         37.         50         50         50         50         50         50         50         50         50         50         50         70         50         70					L										L			L	
Shuberacade         470         375         100         25         25         25         26         30         100         100         1420           ZONE 5         OTAL         1         2         3         4         5         6         7         8         9         10         11         12         13         14         15         16         TOTAL           Caning         433         125         25         28         20<					L										L			ļ	-
Turo         990         200          3          75         30           1420           Cohning         175         150          2         5         6         7         8         9         10         11         11         150         T         8         9         10         11         12         13         14         15         175           New Minas         940         150         25         100         25         25         25         20         20         2         4         4         4335           New Minas         940         150         25         2         100         25         25         20         20         2         4         435           Windsor         63         200         2	Sheet Harbour	375		50					25				20						470
Turo         990         200          3          75         30           1420           Cohning         175         150          2         5         6         7         8         9         10         11         11         150         T         8         9         10         11         12         13         14         15         175           New Minas         940         150         25         100         25         25         25         20         20         2         4         4         4335           New Minas         940         150         25         2         100         25         25         20         20         2         4         435           Windsor         63         200         2											25								
ZONE 5         TOTAL         1         2         3         4         5         6         7         8         9         10         11         12         13         14         15         16         TOTAL           Hantsoort         830         275         25         -         100         25         25         25         40         -         -         133         5           Pert Milans         245         100         -         -         25         25         20         40         -         42         30         -         -         480         435           Windso         633         200         -         -         25         26         20         10         -         -         480         480         -         25         25         20         10         12         13         14         15         16         707AL         48         25         50         40         15         25         50         40         15         150         40         50         50         40         10         100         14         15         16         707AL         16         70         8         9         1		-						125	23										
Canning         15         150         -         -         25         -         1333           New Minas         940         150         25         -         100         25         -         25         20         -         -         -         4335           New Minas         940         200         20         20         -         20         20         -         40         10         43335           Windine         760         70         20         20         20         -         20         20         -         40         1100         1000 </td <td></td> <td></td> <td>4</td> <td></td> <td>2</td> <td>4</td> <td>r</td> <td></td> <td>7</td> <td>0</td> <td></td> <td>40</td> <td></td> <td>40</td> <td>40</td> <td>4.4</td> <td>45</td> <td>40</td> <td></td>			4		2	4	r		7	0		40		40	40	4.4	45	40	
Hantsport         830         275         25         125         25         26         20         I <thi< th="">         I</thi<>					3	4	5	0		ð		10	11	12	13	14	15	10	
New Minas         940         150         150         150         25         26         26         20         160         133           Windsor         633         200         1         15         25         20         100         133           Windsor         633         200         1         150         25         20         20         10         11         12         13         14         15         160           ZONE 6         TOTAL         1         2         3         4         5         6         7         8         9         10         11         12         13         14         15         16         TOTAL           Adesford         50         2         1         2         3         4         5         6         7         8         9         10         11         12         13         14         15         16         77           Clobrow         400         7         5         5         2         5         10         10         11         12         13         14         15         16         77           Clobrow         65         325         1         <																			
Port Williams         245         100         -         25         25         26         30         -         425         100         -         4880           Worklie         760         200         -         125         25         20         -         880           Worklie         760         200         -         125         25         40         -         13         14         15         16         1707AL           Aytesford         50         -         -         -         25         10         20         -         -         400           Bernick         135         150         25         25         25         50         40         -         -         400           Kingston         260         250         25         -         25         50         40         -         -         400           Kingston         260         25         25         25         20         20         -         -         426         -         426         -         426         -         -         426         -         -         -         426         -         -         -         -         - <td></td>																			
Windsor         635         200         Image         I	New Minas	940		150	25			100	25		25	50	20						1335
Windser         63         200         -         -         -         -         20         -         -         -         880           Windle         700         1         2         3         4         5         6         7         8         9         0         111         12         13         14         15         150           Adesford         130         2         -         -         -         10         11         12         13         14         15         160         70714           Berwick         135         150         2         50         10         20         -         -         -         -         -         365           Goldbrock         410         2         3         4         5         6         7         8         9         10         11         12         13         14         15         16         7           Anapolis Koval         66         2         25         25         50         10         11         12         13         14         15         16         7           Displance/Marine         200         201         20         20 <t< td=""><td>Port Williams</td><td>245</td><td></td><td>100</td><td></td><td></td><td></td><td></td><td>25</td><td></td><td>25</td><td></td><td>30</td><td></td><td></td><td></td><td></td><td></td><td>425</td></t<>	Port Williams	245		100					25		25		30						425
Wolfwile         760         700         100         1         11	Windsor	635		200									20						880
ZONE 6         TOTAL         1         2         3         4         5         6         7         8         9         10         11         12         13         14         15         16         TOTAL          Algestord         335         150         25         -         25         25         50         -         -         365           Goldbrook         410         300         25         -         125         25         50         -         -         -         400           Kentville         300         25         -         150         25         50         -         -         -         400           CONE 7         TOTAL         1         2         3         4         5         6         7         8         9         10         11         12         13         14         15         16         TOTAL           Annapolis Rovan         650         20         25         10         11         12         13         14         15         16         TOTAL           Beighon         20         20         25         50         20         20         20         20         20								125											
Aylesford         50         -         -         -         -         -         -         -         -         50         Body           Coldbrook         410         300         25         -         125         25         50         40         -         -         -         385           Coldbrook         410         20         25         -         125         25         50         40         -         -         440           Kngston         960         20         25         -         66         7         8         9         10         11         12         13         14         15         16         7         8         9         10         11         12         13         14         15         16         7         8         9         10         11         12         13         14         15         16         7         15         25         20			1		2	4	E		7	0		10	-	10	10	14	15	16	
Berwick         135         150         25         -         25         -         10         20         -         -         -         365           Coldbrook         410         -         25         -         125         25         50         40         -         -         400           Kentville         240         -         25         -         25         25         50         40         -         -         1375           CONE T         TOTAL         1         2         3         4         5         6         7         8         9         10         11         12         13         14         15         16         TOTAL           Annapolis Royal         695         325         -         150         -         25         20         40         -         -         280         29         20         -         -         280         29         20         -         -         1815         220         20         -         -         180         1220         20         -         -         1200         225         -         25         25         50         30         -         - <td< td=""><td></td><td></td><td></td><td>2</td><td><u> </u></td><td>4</td><td>5</td><td>0</td><td>1</td><td>0</td><td>9</td><td>10</td><td></td><td>12</td><td>13</td><td>14</td><td>15</td><td>10</td><td></td></td<>				2	<u> </u>	4	5	0	1	0	9	10		12	13	14	15	10	
Coldbrook         410         300         25         125         25         60         40         15         100         100           Kingson         960         250         25         25         25         50         40         7         7         1375           ZONF         TOTAL         1         2         3         4         5         6         7         8         9         10         11         12         13         14         15         16         TOTAL           Annapolis Royal         695         325         -         6         7         8         9         10         11         12         3         14         15         16         TOTAL           Stodatown         240         -         -         75         25         50         20         20         -         1280         1280         1280         1280         1280         1280         1280         1280         1280         1280         1280         1280         11         12         13         14         15         16         TOTAL         1280         1280         128         10         11         12         13         14																			
Kendulie         340         250         25         25         26         25         25         26         400         440           Xingaton         990         250         25         4         5         6         7         8         9         10         11         12         13         14         16         16         TOTAL           Annacolis Roval         655         323         4         5         6         7         8         9         10         11         12         13         14         16         16         TOTAL           DeepBrocNWaldec         470         200         25         25         25         20 </td <td></td>																			
Kingson     990     250     25     6     7     8     9     10     11     12     13     14     16     16     TOTAL       Annapolis Royal     695     325       150      26     40      13     14     15     16     TOTAL       Bridgetown     240      20     25      25     25     50     20       280       Deabtrock/Walee     470     200     25      25     25     50     20       816       Didy     645     50     200     25      25     25     26     30        1098       Middelon     790     300       25     25     50     40       14     15     16     TOTAL       Barrington     450     200     25      25     25     50     40       124     15     16     TOTAL       Barrington     450     200     25      25     25     50     40       1240       Yamouth     725     250      125<	Coldbrook	410		300	25			125	25		25		40						
ZONE 7         TOTAL         1         2         3         4         5         6         7         8         9         10         11         12         13         14         15         16         TOTAL           Bridgetown         240         20         225         150         225         26         50         20         2         20         28         20         28         20         28         20         28         20         28         20         28         20         28         20         28         20         28         28         20         28         28         28         20         28         28         26         50         30         20         28         28         78         8         9         10         11         12         13         14         15         16         708         28         28         78         8         10         11         12         13         14         15         16         7074         120         28         78         60         20         28         78         9         10         11         12         13         14         15         16         7074	Kentville	340			25				25			50							440
ZONE 7         TOTAL         1         2         3         4         5         6         7         8         9         10         11         12         13         14         15         16         TOTAL           Bridgetown         240         20         225         150         225         26         50         20         2         20         28         20         28         20         28         20         28         20         28         20         28         20         28         20         28         20         28         28         20         28         28         28         20         28         28         26         50         30         20         28         28         78         8         9         10         11         12         13         14         15         16         708         28         28         78         8         10         11         12         13         14         15         16         7074         120         28         78         60         20         28         78         9         10         11         12         13         14         15         16         7074	Kingston	960		250	25				25		25	50	40						1375
Annapolis Royal         665         325         Image of the second sec			1			4	5	6		8			-	12	13	14	15	16	
Bridgetown         240         -         -         -         20         -         -         -         20         -         200         200         200         200         25         -         25         50         20         -         -         -         Bit         Bit <td></td> <td></td> <td></td> <td></td> <td></td> <td></td> <td></td> <td></td> <td></td> <td>0</td> <td></td> <td>10</td> <td></td> <td>12</td> <td>10</td> <td>17</td> <td>10</td> <td>10</td> <td></td>										0		10		12	10	17	10	10	
DeepBrookWaldec         470         200         25         25         26         50         20         20         21         21         21         22         20				525				150			20								
Didby         665         50         200         Image: Construction of the second																			
Lawrencewm         810         225         Image: Constraint of the second sec		-			25														
Middenon     790     300     -     -     75     25     50     30     -     -     120       ZONE 8     TOTAL     1     2     3     4     5     6     7     8     9     10     11     12     13     14     15     16     TOTAL       Barington     450     200     25     -     -     25     75     50     20     13     14     15     16     TOTAL       Barington     0     0     -     -     25     25     50     40     -     -     -     1640       Valuebric     0     -     -     125     25     25     50     40     -     -     -     120       Yamouth     725     250     -     8     9     10     11     12     13     14     15     16     TOTAL       Bridgewater     585     300     -     -     25     25     50     20     20     -     -     -     -     100       Lowroot     0     300     25     -     25     25     50     20     20     -     -     20     20     -     20     20     2	Digby	645	50	200					25		25	20	20						985
ZONE 8         TOTAL         1         2         3         4         5         6         7         8         9         10         11         12         13         14         15         16         TOTAL           Meteghan         1150         50         300         25         25         75         50         20         100 <td>Lawrencetown</td> <td>810</td> <td></td> <td>225</td> <td></td> <td></td> <td></td> <td></td> <td></td> <td></td> <td>25</td> <td></td> <td>30</td> <td></td> <td></td> <td></td> <td></td> <td></td> <td>1090</td>	Lawrencetown	810		225							25		30						1090
ZONE 8         TOTAL         1         2         3         4         5         6         7         8         9         10         11         12         13         14         15         16         TOTAL           Meteghan         1150         50         300         25         25         75         50         20         100 <td>Middleton</td> <td>790</td> <td></td> <td>300</td> <td></td> <td></td> <td></td> <td></td> <td>25</td> <td></td> <td>25</td> <td>50</td> <td>30</td> <td></td> <td></td> <td></td> <td></td> <td></td> <td>1220</td>	Middleton	790		300					25		25	50	30						1220
Barrington         450         200         25         75         50         20         75         50         20         75         50         20         75         50         20         75         50         20         75         50         20         75         50         20         75         50         20         75         50         20         75         50         20         75         50         20         75         50         40         76         76         50         20         76         75         50         20         76         75         50         40         76         76         75         50         40         76			1		3	4	5	6		8				12	13	14	15	16	
Meteghan       1150       50       300       m       m       25       26       50       40       m       m       1640         Pubnico       0       125       25       25       50       40       m       m       0       120         Yamouth       725       250       12       25       25       50       40       12       13       14       15       16       120         Yamouth       725       250       100       11       12       13       14       15       16       TOTAL         Ridgewater       585       300       20       25       50       20       20       150       100 <th1< td=""><td></td><td></td><td></td><td></td><td></td><td>- <del>-</del></td><td></td><td></td><td></td><td>0</td><td></td><td></td><td></td><td>12</td><td>10</td><td>17</td><td>10</td><td>10</td><td></td></th1<>						- <del>-</del>				0				12	10	17	10	10	
Publico         0         -         -         -         -         -         -         -         -         -         -         -         0         -         0           Yarmouth         725         250         250         25         25         25         50         40         -         -         120         1240           Bridgewater         585         300         -         -         25         25         50         20         -         -         1005         1005           CBNRC         0         150         -         -         -         -         -         -         -         0         150         1005         -         0         150         1005         150         1005         150         1005         150         1005         1005         150         1005         1005         150         1005         150         1005         150         1005         1005         150         1005         1005         1005         1005         1005         1005         1005         1005         1005         1005         1005         1005         1005         1005         1005         1005         1005         1005			F.0		23			$\vdash$											
Yarmouth     725     250     125     25     25     50     40     Image: constraint of the second secon			50	300				<u> </u>	25		25	50	40						
ZONE 9         TOTAL         1         2         3         4         5         6         7         8         9         10         11         12         13         14         15         16         TOTAL           Bridgewater         585         300         1         25         25         50         20         1005         1005         1005           CONRC         0         150         1         1         25         25         20         1         1         10         1005           Liverpool         0         300         25         1         25         175         50         30         1         1370         370           Mahone Bay         770         250         25         1         25         175         50         30         1         1370         370           New Germany         850         60         200         25         25         25         20         20         1         1325         1375         56         30         1125         115         16         TOTAL           Riverport         0         10         1         1         1         1         15         16		-																	
Bridgewater       585       300       Image water       25       25       50       20       Image water       1005         CBNRC       0       150       Image water       130       Image water       1325       Image water       125       Image water       125       Image water       125       Image water       1275       1275       1275       10       10       Image water       1275       1275       1275       1275       1275       10       120       Image water       1275       1275       1275       1275       1275       1275       1275       1275       1275       1275       1275       1275       1275       127																			
CBNRC       0       150       1			1	2	3	4	5	6		8				12	13	14	15	16	
CBNRC       0       150       1	Bridgewater	585		300					25		25	50	20						1005
Liverpool       0       -       -       -       -       -       -       -       -       -       -       0       0       0         Lockport       0       300       25       -       25       -       20       -       0       370       370         Mahone Bay       770       250       25       25       -       25       175       50       30       -       -       1275       N         Riverport       250       200       25       -       25       25       20       20       -       -       1275         Shelburne       0       -       -       23       4       5       6       7       8       9       10       11       12       13       14       15       16       TOTAL         Arm/Fair/Rock       680       200       25       25       20       20       -       -       10       11       12       13       14       15       16       TOTAL         Arm/Fair/Rock       680       200       25       25       25       20       20       -       1150       Bedford       100       1150       Bedford				150															150
Lockport       0       300       25       Image: constraint of the cons																			
Mahone Bay       770       250       25       1       25       175       50       30       1       1       1325         New Germany       850       60       200       25       25       25       25       20       40       1275       175       50       40       1275       1275         Riverport       250       200       25       25       25       20       20       1275       565         Shelburne       0       250       200       25       25       20       20       20       565         ZONE 10       TOTAL       1       2       3       4       5       6       7       8       9       10       11       12       13       14       15       16       TOTAL         Arm/Fair/Rock       680       200       25       25       25       20       20       1150       925         Beaverbank-Kinsac       855       200       25       25       25       20       1150       1040       1040         Dalhousie Campus       0       25       25       25       50       20       20       245       30       245				200	25				25				20						
New Germany       850       60       200       25       Image: constraint of the system of the											175	EO							
Riverport       250       200       25       25       26       20 <th20< th="">       20       20</th20<>						<u> </u>		┣───┤											
Shelburne       0       I <thi< th=""> <thi< <="" td=""><td></td><td></td><td>60</td><td></td><td></td><td></td><td></td><td></td><td></td><td></td><td></td><td></td><td></td><td></td><td></td><td></td><td></td><td></td><td></td></thi<></thi<>			60																
ZONE 10       TOTAL       1       2       3       4       5       6       7       8       9       10       11       12       13       14       15       16       TOTAL Arm/Fair/Rock         Arm/Fair/Rock       680       200       20       25       25       20 <td>Riverport</td> <td>250</td> <td></td> <td>200</td> <td>25</td> <td></td> <td></td> <td></td> <td>25</td> <td></td> <td>25</td> <td>20</td> <td>20</td> <td></td> <td></td> <td></td> <td></td> <td></td> <td>565</td>	Riverport	250		200	25				25		25	20	20						565
ZONE 10       TOTAL       1       2       3       4       5       6       7       8       9       10       11       12       13       14       15       16       TOTAL Arm/Fair/Rock         Arm/Fair/Rock       680       200       20       25       25       20 <td>Shelburne</td> <td>0</td> <td></td> <td>0</td>	Shelburne	0																	0
Arm/Fair/Rock       680       200       200       1       1       25       200       200       925         Beaverbank-Kinsac       855       200       25       1       25       25       20       1       1       1150         Bedford       550       300       1       125       25       25       40       1       1       1150         Bedford       550       300       1       125       25       25       40       1       1       1140         Dalhousie Campus       0       1       1       125       1       25       40       1       1       1040         Dalhousie Campus       0       1       1       125       1       1       1       1       1       1040         Fall River       0       25       1       1       25       20       20       1       1       0       1       0         Fall River       0       25       25       25       50       20       1       1       245       245         Sackville       400       300       25       1       25       25       20       20       1       1<			1	2	3	4	5	6	7	8	9	10	11	12	13	14	15	16	
Beaverbank-Kinsac       855       200       25       1       25       25       20       1<					Ť											<u> </u>			
Bedford       550       300        125        25        40          1040         Dalhousie Campus       0 <td></td> <td></td> <td></td> <td></td> <td>25</td> <td></td> <td></td> <td></td> <td>25</td> <td></td>					25				25										
Dalhousie Campus         O         Image: Compusition of the system of th					25			405	20						-			-	
Fail River       0       -       -       -       -       -       -       -       0       0       0         Hubbards       100       25       -       25       25       25       50       20       -       -       0       245       245         Sackville       400       300       25       -       25       25       50       20       -       -       -       245       245         Spryfield       730       50       -       -       25       25       50       40       -       -       -       845       845         St Margaret's Bay       315       -       -       -       25       20       20       -       -       845         Cole Harbour       50       -       -       -       -       -       -       -       -       -       -       -       30       -       <				300				125			25		40						
Hubbards       100       25       1       25       25       25       50       20       1       1       245         Sackville       400       300       25       25       25       50       40       26       865         Spryfield       730       50       1       25       25       20       20       1       2       865         St Margaret's Bay       315       1       2       3       4       5       6       7       8       9       10       11       12       13       14       15       16       TOTAL         Cole Harbour       50       1       2       3       4       5       6       7       8       9       10       11       12       13       14       15       16       TOTAL         Dartmouth       0       1       2       3       4       5       6       7       8       9       10       11       12       13       14       15       16       TOTAL         Dartmouth       0       1       1       2       3       4       5       6       7       8       9       10       11 <t< td=""><td></td><td></td><td></td><td> </td><td></td><td></td><td></td><td></td><td></td><td></td><td></td><td></td><td></td><td> </td><td></td><td> </td><td> </td><td></td><td></td></t<>																			
Sackville       400       300       25        25       25       50       40          865         Spryfield       730       50          25        25       20       20 <t< td=""><td>Fall River</td><td>0</td><td></td><td></td><td></td><td></td><td></td><td></td><td></td><td></td><td></td><td></td><td></td><td></td><td></td><td></td><td></td><td></td><td>0</td></t<>	Fall River	0																	0
Sackville       400       300       25        25       25       50       40          865         Spryfield       730       50          25        25       20       20 <t< td=""><td>Hubbards</td><td>100</td><td></td><td></td><td>25</td><td></td><td></td><td></td><td>25</td><td></td><td>25</td><td>50</td><td>20</td><td></td><td></td><td></td><td></td><td></td><td>245</td></t<>	Hubbards	100			25				25		25	50	20						245
Spryfield         730         50         Image: Constraint of the system of th				300															
St Margaret's Bay       315       Image: Constraint of the system       St Margaret's Bay       315       Image: Constraint of the system       St Margaret's Bay       30       Image: Constraint of the system       St Margaret's Bay       30       Image: Constraint of the system       St Margaret's Bay       30       Image: Constraint of the system       St Margaret's Bay       30       Image: Constraint of the system       St Margaret's Bay       St Mar					23				23					1		1	1		
ZONE 11         TOTAL         1         2         3         4         5         6         7         8         9         10         11         12         13         14         15         16         TOTAL           Cole Harbour         50         50         6         7         8         9         10         11         12         13         14         15         16         TOTAL           Cole Harbour         50         50         6         7         8         9         10         11         12         13         14         15         16         TOTAL           Dartmouth         0         6         6         7         8         9         10         11         12         13         14         15         16         TOTAL           Dartmouth         0         6         6         7         6         6         7         8         9         10         11         12         13         14         15         16         TOTAL           Dartmouth         0         6         6         7         8         7         8         9         10         130         6         0         890 </td <td></td> <td></td> <td></td> <td>50</td> <td></td> <td></td> <td></td> <td><u> </u></td> <td>0.5</td> <td></td> <td></td> <td>20</td> <td></td> <td></td> <td></td> <td></td> <td></td> <td></td> <td></td>				50				<u> </u>	0.5			20							
Cole Harbour         50         50         50         50         50         50         50         50         50         50         50         50         50         50         0         50         0         50         0							-												
Dartmouth         0         Image: Constraint of the system         Image: Constandis and the system         Image: Constandi			1	2	3	4	5	6	7	8	9	10	11	12	13	14	15	16	
EasternPas/Cow Bay         860         Image: Company Sector of the secto	Cole Harbour	50																	50
EasternPas/Cow Bay         860         Image: Company Sector of the secto	Dartmouth	0																	0
Lake Echo         695         200         125         25         50         20         1140													30						
				200				125	25		25	50							
				200				120	20		25	50	20						
	FIESTON	0		1	I	1		1					1	1	I	1	1	I	U



## **AUGUST 2019**

#### **CLUBS**

1.Meteghan	1640
2.Truro	1420
3.Hantsport	1395
4.Kingston	
5 New Minas	
6. Mahone Bay	1325
7.New Germany	1275
8.Yarmouth	1240
9.Annapolis Royal	1235
10. Middleton	

#### VISITS

1.Hantsport	75
2. Bridgewater	50
3. Lawrencetown	
4. Kingston	50
5.Spryfield	
6. Lake Echo	
7. Barrington	30
8. EasternPassage/Cowbay	
8 v	

ZONE AVE	RAGES
Zone 1	197.50
Zone 2	252
Zone 3A	
Zone 3B	278.33
Zone 4	490
Zone 5	926.67
Zone 6	646.00
Zone 7	934.17
Zone 8	931.25
Zone 9	586.25
Zone 10	633.75
Zone 11	520.00

#### Stellarton & Area Lions Club

2nd & 4th Mondays at 6:30 pm RCAF Assn. Club 221 Ford St. President Rod Buell 1-902-752-0341 Secretary Stanley Holland 1-902-396-3567

Mahone Bay Area Lions Club Meetings 2nd Tuesday 7:30PM Mahone Bay Centre Dinner 4th Tuesday 7:00PM St. Martin's Church 7526 Hwy. #3

TOP TWO ZONES 1) Zone 7, Aug 2019 Avg. 934.17 2) Zone 8 Aug 2019 Avg. 931.25









BE THE and YOU WANT EE IN THE

MAHATMA GANDHI

#### ARMDALE/FAIRVIEW/ ROCKINGHAM LIONSCLUB

Meeting 2nd & 4th Wednesdays - 6:45 p.m Both Dinner Meetings Jim's Fmily Restaurant 243 Bedford Highway Halifax, N.S.

RIVER JOHN LIONS CLUB 2nd & 4th Thursdays Lions Den 7:00 p.m. Welcome Lions Sec. Cheryl Frizzell 1-902-324-2695

Liverpool Lions Club Lions Hall 128 Gorham St. 2nd & 4th Mondays 7:00 P.M. Snacks Will Be Served Secretary Hughina Grant 1-902-354-2869

## **AMHERST LIONS CLUB**

Home of Four Fathers of Confederation 1st Tuesday - Business Meeting 3rd Tuesday - Dinner Meeting Lions Community Centre - 9 Electric Street King Lion Geoff Sidall Secretary Lion Phil Baxter 902-667-8977

Compliments CHEZZETCOOK & DIST. LIONS CLUB 1st Tues, 7:30 Business 3rd Tues, 7:00 Dinner Chezzetcook District Lions Community Centre 72 Hrs 902-889-2642 CHESTER BASIN-NEW ROSS-CHESTER LIONS CLUB 1st Monday, Business Meeting Forties CommunityCentre; 7:30pm 3rd Monday, Dinner Meeting Chester Basin Legion, Hwy 12 7:00 pm 48 Hours Notice Sec, Elizabeth Heisler 902-279-0560

## BRIDGEWATER LIONS CLUB

1st Tuesday 7:00 p.m. Dinner Meeting 3rd Tuesday 7:00 p.m. Business Meeting Meetings at: Oak Hill Fire Hall, 2104, Hwy 325, Whynot's Settlement. Two Kilometres from the Bridgewater Town limits.

King Lion - Bill Bruhm 902-543-7415 Secretary - Cindy Bruhm 902-543-7415







After getting around town in her old push wheelchair, Jessica Hollis was very happy to receive the use of an electric wheelchair from the Amherst Lions Club. Jessica tries out her wheelchair as her mother, Bonnie Hollis, and Lion Rubin Millard look on. Lawrencetown Celebrates Canada Day And Supports Port George Jamboree





Anne Allen smiles as she gets ready to go travelling on her new scooter donated for her use by the Amherst Lions Club. Her old scooter, also donated by the Lions was getting worn out. Here Lion Rubin Millard shows Anne some of the features of her new machine NEW WATERFORD LIONS CLUB 2nd Thursday 7:30pm Lions Den-Wheelchair Accessible 471 Mahon St. KL Joe Lynk Phone: 902-574-6413 Sec. Rudy Mullins Phone: 902-862-2730

#### Weymouth Lions Branch Club

3rd Monday Goodwin Hotel Dinner 6:00 pm Meeting 7:00 pm Please call ahead 902-837-4505

#### KENTVILLE LIONS CLUB

2nd & 4th Thursday 6:30 pm Lions Den, 78 River Street 2nd Thursday- Dinner Require 72 hours notice Tel. 902-697-2530

#### Wolfville & District Lions Club


36 Elm Avenue Wolfville, N.S. 1st & 3rd Thursdays at 7pm (Both Dinner Meetings) King Lion 902-542-3204 Secretary 902-456-1148

#### PUBNICO AREA LIONS CLUB

2nd & 4th Thursdays - 7:00 pm 2nd Thursday - Dinner Meeting Pubnico Area Lions Hall 48 hour notice Required Sec. 902-307-0440

MIDDLETON & DISTRICT LIONS CLUB Lions Hall 8921 Hwy 10 2nd Monday Business 4th Monday Dinner Meeting

KING LION George Gould 49 Old Runway Drive Nictaux NS, B0S 1P0 902-825-3740 SECRETARY Stuart Crawford 157 Vault Road, RR # 2 Kingston, NS, B0P 1R0 902-765-0033



#### SYDNEY LIONS CLUB 2nd Tuesday 7:00 pm Business 4th Tuesday 7:00 pm Dinner Spanish River Seniors Club 1842 Kings Rd., Sydney River

KL Bob Jardine 902-794-3892 Sec. Bob Bowins 902-564-4716

"Serving our Community for over 70 years"

#### Zone 1

**Baddeck:** 1. Donation to Festival Baddeck 2. Donation to the Cabot Trail Lions Club golf fund- Team raiser

#### Glace Bay:

1. Assisted a senior with the purchase of a wheelchair.

2. Assisted a family with travel expenses to Halifax.

#### Whycocomagh:

1. - Donated to local family who lost home and belongings in a fire. 2. Donated to local family to help send son to Camp

Lion Maxwell 3. Donated to benevolent collection for local man unable to work.

## Zone 2

#### <u>Antigonish</u>:

1. Donation made to local Soccer Team for Uniforms 2. Donated to High School Music Class travelling for Band Competition 3. Donated to local Women's Resource Centre 1.Collected Eyeglasses and

#### Canso:

1. Club provides a space and maintains a local community cable TV station and donate the proceeds to the local Boy Scout 2. Donation to help cover cost for brochures printed & distributed by a local group that were passed out at local events to promote the need of recruiting nurses for their hospital

#### Zone 3A

Amherst: 1. Donation to Amherst Library 2. Donation to Bantam Ball 2. Organized and ran an-3. Donation to IWK

#### Springhill:

1. Donation made to Junction Road Elementary School to pay for 7 low income children's school supplies fee.

2. New books were given to 30 low income children along with new book bags and school supplies.

#### Zone 3B

#### Stellarton:

1. Club donated to a lady needing help for medical travel to Halifax 2. 13 Lions and their spouses attended a club get together. The afternoon included games, swimming, food and of cause refreshments. Great way to keep members involved.

## Zone 4:

Enfield/Elmsdale: Supplied Medical aid

#### <u>Musquodoboit Valley:</u>

1. Cards sent to community Port Williams: members in hospital and to families of those who have passed away 2. Medical Aids loan program

#### Sheet Harbour:

1.Donated to support Port Dufferin Natal Day community barbecue nual community summer parade

#### Shubenacadie:

1. All 9 lions and 3 friends of Lions assisted the Shubenacadie Legion with the Hay Days Breakfast on July 1st.

#### Truro:

1.Donated gas card to family with child needing care at IWK 2. Donation to Lotus Assoc. (Women's Resource Centre)

## Zone 5

Hantsport: 1. Donation to local Autism scriptions

Society to assist in sending children to Autism Camp 2. Donation to assist youth to attend basketball nationals in BC representing NS

#### New Minas:

1. (3)lions look after radio bingo for New Minas 2. (1) lion helped at seniors bingo

1. 2 Member provide transportation to medical appointments- 300kms @6hours twice a month 2. One member helps with an Alzheimer patient

#### Windsor:

1. Held benefit breakfast to support a young child with cancer 2. Purchased a pair of eye-

glasses for a member of the community. 3. Assisted numerous

families with groceries and oil

#### Wolfville:

1. Donated the food and put on a free pancake and sausage breakfast for a 100 plus folks in Their community at their Lions Hall to celebrate Mud Creek Days, a Town of Wolfville festival. 2. Donated their hall to the Annapolis Knitters Association 3. Donated money for a mans dental work and pre-

#### Zone 6

Berwick: 1. Donation to Autism Nova Scotia 2. Berwick and District School Breakfast Program 3. Valley Wild Cats Sponsorship

#### Coldbrook:

1. Club purchased groceries for a needy family 2. Club donated to Berwick Boy Scouts 3. Club held monthly Breakfast serving 170 people (11 Lions, 92 hrs)

#### Kingston:

1. Donation to Nova Scotia **Barrington:** 4H club. 2. Assistance to the needy with food card 3. Donated items to Hospital Auxiliary Opportunity shop.

#### Zone 7 <u>Annapolis Royal:</u>

1. Donated to ARVFD 2. Donation to the Heart and Stroke Foundation 3. Purchased T-Shirts for the AR youth summer soccer program

#### **Bridgetown:**

1. Hosted Canada Day Breakfast

#### DeepBrook/Waldec:

1. Donation to LCIF 2. Donation to CAPS 3. Donation to Bear River Exhibition

#### Digby:

1. Donation to the Women's Health and Wellness Gala 2. Donation for groceries for needy family

#### Lawrencetown:

1. Donation for Dental assistance 2. Donation for Canada Day Celebration

#### Middleton:

1. Assist with eye glasses 2. Northwood – sponsor monitor 3. Assist 4 MRHS students re Cdn Leadership

## Zone 8

1.(free hall rental) Barr Exhibition Committee 2. (free hall rental) to Motorcycle Club Toy Run 3. (free hall rental) to Agape Youth Group

#### Meteghan:

1. Sponsor local golf tournament

2. Assisted senior with an emergency food voucher 3. Donations for 2 needy families/children for food & medicals.

#### Yarmouth:

1. Donate hall for senior exercise 2. Took senior to massage appointment

## <u>Zo</u>ne 9

**Bridgewater:** 1. Attended Open House at 1. Host a pancake break-Camp Lion Maxwell and gave a donation to sponsor a child to go to camp in 2020. 2. Literacy Project – giving need arises out free books at Bridgewater Mall

#### Lockport:

1. Donation to assist local resident

#### Mahone Bay:

1.Donation to the Sea Cadets toward purchase of tshirts 2. Donated to Predators Amateur Wrestling Society for local residents in Spry-3. Donation to the Canadian Diabetes Assoc.

#### *Riverport:*

1. Club donated to Diabecheque at Camp Lion Maxwell

2. Hosted a Garden Party

#### Zone 10

#### *A/F/R*

1. Northwood In Touch installs and servicing

#### Beaverbank/Kinsac:

1. Host Friday Night Social 2. Planted 14 trees

#### **Bedford:**

1. Donated to Sandy Lake **Conservation Association** 2. Bedford Lions Club managed the Sugar Shack snack bar at the Bedford Lions Pool

#### Hubbards:

fast the first Saturday of each month 2. Host benefits for people in our community as the

#### Sackville:

1. Helped three families with fuel and hydro bill 2. Sponsor child to go to Lacrosse Nationals 3. Help build a ramp for child in the community

#### Spryfield:

1. Conducted Halifax Natal Day pancake breakfast field.

2. Assisted citizen with the building of a gate to safe guard an autistic child

#### St. Margaret's Bay:

1. A \$ 6000 Donation was tes Canada and presented a made to Lions Foundation of Canada for a 23rd CVC guide dog.

2. A picnic shelter was built on the St. Margaret's Bay Rails to Trails as a memorial to deceased members of the club.


## <u>Zone 11</u>

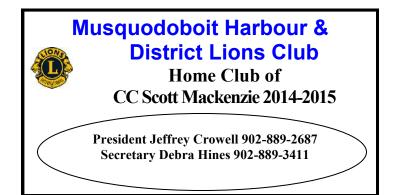
#### Eastern Passage/Cowbay:

1. Donation to Ocean View Manor 2. Free Canada Day Breakfast for the Community 3. Medical Aids for Community members use

#### Lake Echo:

1. Donation to the Terry Fox Foundation 2. Served hotdogs and drinks for Canada Day Celebrations





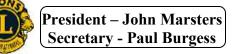
## Wreaths Taken to Sea Sunday August 18, 2019



On a cloudy afternoon the wreaths and flowers were removed from the Seamen's Memorial and transported to Whitman's Wharf by Lions Dave MacMillan. Lions Ray and Judy White passed out wreaths to area boats participating in the boat parade. The boats joined the lead boat the "Melissa and Papa III" with captain Bill Bond for a boat parade. The thirty-seven boats circled Canso Harbour and left Canso Harbour and sailed to the Chedabucto Bay. When all the boats circled around the Melissa and Papa III Lion Ray White welcomed all the participation boats Deacon Alonzo Reddick from Tracadie United Baptist church read a special prayer which was broadcaster to the boats in the parade. Following the moment of silence wreaths were placed at sea by, Lions Judy and Ray White from the Canso Lions Club, captain Bill Bond in memory of lost fishermen and women and Deacon Alonzo Reddick for area clergy. The boats in the parade placed wreaths and flowers following the silence, Seamen Memorial Co-Chair Lion Ray White thanked the boat owners for their participation in the 43nd Annual Boat Parade and laying wreaths at sea.

## WINDSOR & DISTRICT LIONS CLUB

Meets 2nd & 4th Monday Hants County Memorial Centre 2nd Monday - Business - 7:00 p.m. 4th Monday - Dinner - 7:00 p.m. 48 hours prior notice Sec. 902-798-0822



#### MILFORD & DISTRICT LIONS CLUB

1st & 3rd Mondays 7:30 Milford Recreation Hall KL Doug McGinley 902-758-1927 Sect. Maureen Shields 902-802-3756

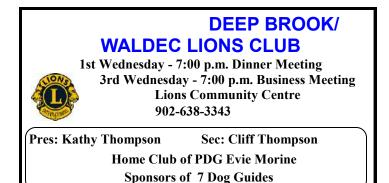
## SHEET HARBOUR LIONS CLUB

3rd Tuesday Dinner-7:00 pm KL - Janice Christie Secretary - Judith Graham

## SHUBENACADIE LIONS CLUB

Meets 3rd Thursday 7:00 pm Legion, 42 Mill Road Shubenacadie

For Information or Donations Contact Lion Ken MacKenzie 999 Elizabeth Drive Kentville, N.S. B4N 4K6 902-679-3522 themackenzies@ns.sympatico.ca



## **PARRSBORO LIONS CLUB**

#### Dinner Meeting on the 3rd Thursday at 6:30 PM Lions Den at 210 King Street



72 Hours Notice Required <u>President</u> –Alexander Lich <u>Secretary</u> –David Howe 902-254-2346





On Saturday, July 13<sup>th</sup>, at the Annapolis Royal Fire Hall Lions held a Chinese auction, 50/50 draw, quilt draw, cold plates, hot dog bbq, popcorn sale, car & motor bike display, musical entertainment.

A good profit was made for community causes & two new members were recruited



Bank-Kens



## Enfield-Elmsdale & District Lions Club



Home Club of PCST Peter Jeffery PCST Ern Jarvis

President Perry Colley 902-220-7685 Secretary Maureen Jeffery 902-883-7018

> CANSO LIONS CLUB 1st Wed. - Dinner Meeting 3rd Wed-Business Meeting Both at 6:30 pm Lions Den Phone: 902-366-2721

#### ANNAPOLIS ROYAL LIONS CLUB

Business - 2nd Monday Dinner - 4th Monday 6:30 for 7:00 p.m. Annapolis Royal Fire Hall 5 St. Anthony Street

ST. MARGARET'S BAY LIONS CLUB

1st & 3rd Thursdays at St. Margarets Arena 7:30pm *Lions Mint Distributor for Nova Scotia* C/O Rennie Smith 89 Wendybrook Dr. Tantallon, N.S., B3Z 4K1 902-826-2732

## SHELBURNE LIONS CLUB

2nd Thursday Board 7:00pm 4th Thursday Supper 6:30pm 48 hours notice to President or Secretary

## Beaver Bank- Kinsac Lions Club BERWICK & DISTRICT LIONS CLUB

Kings Mutual Century Centre, Berwick



Business Meeting-1st Thursday 7 pm Dinner Meeting-3rd Thursday 6:30 pm (72 hours notice please)



King Lion Robert Dunn Secretar robertdunn@eastlink.ca 2014lindad 902-538-9092 902

Secretary Linda Dorey 2014lindadorey2@gmail.com 902-538-7882

Chartered 2005 KL Bob Trowsdale 902-441-6669 Sec. Ineke deGroot 902-865-9778

40 Sandy Lake Road,

**Beaver Bank** 

**Executive meeting-**

2nd Tuesday at 7:00

General meeting – 3rd Tuesday 7:00

Join us for our Friday night suppers and socials starting at 6:00

Nova Scotia Lion Page 15 July / August 2019 2019



# CHANGE





Nova Scotia Lion Page 16 July / August 2019 2019