

Lions Club International District N2 Nova Scotia Canada

In This Issue	
Oldest Lion	Pg. 1
In Memory	Pg. 2
DG's Newsletter	Pg.3
FallCabinet	Pgs.6&7
Highlight & Photo's Pgs2,	4,5,11,14&15
Points	Pgs8&9
Club Standing	Pg.10
From Activity Reports	Pgs. 12&13
June points	Pg.16
-	

THE NOVA SCOTIA LION



Vol. 52 No. 2 September/October 2019



Oldest Lion is 104 years young - DG Debbie presented Jim Hanifen with "This Lion can still Roar at 104!" award at his home in Antigonish

"In Memory of Deceased Lion's District N2" 2019 2020"

Baddeck: Lion Bill Smith

Sheet Harbour: Lion Brian Smith PDG Art Mac Kenzie

Chezzetcook: Lion Cyril Randall (Charter Member)

The Nova Scotia Lion

DISTRICT GOVERNOR

Debbie McGinley

17 Scott Lane

Milford, NS B0N 1Y0

902-758-1927(H)

902-758-5166C)

liondebbiemcginley@gmail.com

CABINET SECRETARY/TREASURER

Scott MacKenzie

PO Box 102

Musquodoboit Harbour, NS

B0J 2L0

902-883-7018(C)

902-499-1922(H)

lalmarine@bellaliant.net

EDITOR/ADVERTISMENT Lion Tracey Carocci

7856 Hwy 201

Lawrencetown

Nova Scotia, B0S 1M0

Tel: 902-825-9809

tcarocci6255@hotmail.com

6 Issues published yearly by

Lions Clubs International

Windsor: Lion Dave Bur<mark>gess</mark>

EP/CB: Lion Valerie Hawley

Berwick: Lion John Leduc



Plunger Toss tournament at Musq. Harbour for Terry Fox Fundraiser.







Sackville Lions Club Adopt-A-Highway along with the local Army Cadet Squadron

NOVA SCOTIA DIRECTOR

Milford Station, NS B0N 1Y0

dmaning@ns.sympatico.ca

Lion Dave Manning

LIONS FOUNDATION OF CANADA

2250 Hwy #2

902-758-3130



DARTMOUTH LIONS CLUB Meetings 1st & 3rd Tuesday at 6:30 pm Panda Buffet or ANA VETS Bldg. Club number: 902-800-5028 Call or e-mail to confirm KL Raymond LePage 902-229-1944 LS David Rice Smith 902-800-5028 Dartmouth.NS.Lions@gmail.com

SPRYFIELD LIONS CLUB 2nd and 4th Tuesdays 7:00 pm No Dinner Meetings Lions Den 111 Drysdale Rd. Secretary 902-475-1878

Nova Scotia Lion Page 2 September/October 2019

Digby & Area Lions Club

Regular Meeting 4th Wed. 6:30

Smith's Cove Fire Hall

43 North Old Post Rd

KL Edward McCormick

902-467-4112

Sec. William McCormick

902-467-3754

Visitation: Lion Gerry 467-3671

Lawrencetown &

District Lions Club

1st Tuesday - Supper

3rd Tuesday - Business

Both 6:30 pm

Legion Hall (Side Entrance) Secretary 902-824-3880

Baddeck Lions Club

1st Thursday

Directors Meeting

2nd Thursday

Dinner Meeting 6:30 pm

Greenwood United Church

Twinning St., Baddeck



District Governor Debbie McGinley

District N2 17 Scott Lane, Milford, NS, B0N 1Y0 (H) 902-758-1927 (C) 902-758-5166



Dear Fellow Lions,

Happy Fall. I know all clubs are now back in full swing and are out providing many different services throughout Nova Scotia. I have started my visitations and I am thoroughly enjoying seeing firsthand what our Lions are doing.

I am asking Lions to take some time to get to know their fellow Lions. We are all one in the Lions Family. Find out what their interests are, why they joined Lions and are they happy with where they are in their Lion's journey. I believe it is important that we take the time needed to support our fellow Lions as well as serving our communities' needs.

The Multiple District has come out with a new Global Service Project. As you can see below, a business card has been designed for Lions to use. When a Lions sees a community person in need of assistance, we ask that you give them your filled-out card and help them with their need. i.e. help a mother with kids, help carry her groceries to the car or clean snow and ice off a senior's car in a parking lot. We are then asking Lions to report your act of service to your club's GST coordinator or log into your own account on MYLION and report it yourself. I will be dispersing the cards on my visitations. Looking forward to seeing all what you do!

Your District Governor,

Lion Debbie



Sackville NS Lions Club 101 Old Beaverbank Rd. Meets 2nd & 4th Mondays-7:00 pm 4th Monday - Dinner Meeting 72 Hrs Notice 902-461-0305 Home club of PID Jim Sherry KL: Peter Wilde

LIOUSDALE LIONS CLUB

1st Thursday 7:00PM-Board 2nd Thursday 7:00PM-Regular Lions Den - Whiteside Rd. Secretary 902-345-2967

WHYCOCOMAGH & AREA LIONS CLUB

Meetings 1st & 3rd Wednesday 7:00 Whycocomagh Education Centre 24 hours notice on visitations 902-756-2764

DG Visits Wolfville

LOCKEPORT & AREA LIONS CLUB

Meetings 1st & 3rd Mondays 3rd Monday - Supper Meeting 7:30 p.m. - 72 hrs notice KL Perley MacKenzie Sec. Eugene Scott 902-656-2580

ST. PETER'S AREA LIONS CLUB

2nd & 4th Mondays Lions Hall - 39 Lions Ave Chris O'Brien 902-227-8169

Port Williams & Dist Lions Club 1st Wed. - Business 7:00 pm 3rd Wed. - Supper 7:00 pm 72 hrs Notice Required Lions Den - Community Centre 1045 Main St. (Hwy 358) Sec. Brian Tupper 902-542-3432

Meteghan Lions Club 1st & 3rd Wednesdays Both Business Pres. Robert Maillet Sec. Jeannine Maillet 902-645-2600

NEW MINAS & DISTRICT LIONS CLUB

2nd & 4th Tuesdays 6:30 p.m. New Minas 9489 Louis Millet Community Complex B4N 3G3 Sec. Shirley Reid 902-678-6212 No Dinner Meeting 4th Tues.

ANTIGONISH LIONS CLUB

1st & 3rd Tuesdays 7:00 p.m. Lions Den 13 Highland Drive Ext. KL Hope Bryden Sec. David Stroud 902-863-6038





Lions Foundation of Canada Autism Assistance Program Guide Dog sponsored by St Margarets Bay Lions Club

> Lions Barry and Emily Lumsden accept an appreciation plaque from Jo-Anne and Wayne Doyle during the 10th Annual Chris Doyle Memorial Dart Tournament at the Canso Lions Club.

DG Visits Meteghan

A 61 62 63 64 65 66 67 68 69





HUBBARDS AREA LIONS CLUB

2nd Mon.-Business - 7:00 p.m. 4th Mon.-Business - 7:00 p.m. President: William Burns 902-717-0163 Secretary: Lisa Lane

HANTSPORT & DISTRICT LIONS CLUB

Business 1st Wed. 7:00 p.m. Dinner 3rd Wed. 7:00 p.m. St Andrew's Anglican Church Hall Chittick Ave. Hantsport 72 hours Notice Phone 902-679-3522 RIVERPORT & DISTRICT LIONS CLUB Riverport Community Center

70 LaHavre Rd. (take Hwy # 332) 1st & 3rd Tuesday at 7:00 pm KL William Leighton 902-634-1948

Yarmouth Lions Club



Meets 1st & 3rd Thursdays 6:30 p.m. Both Dinner Meetings (72 hours notice required)

President David Ernst Visitation Chair Secretary Dave Grantley Ivan Doucette 902-742-8181 902-742-2126



Compliments of TRURO & DISTRICT LIONS CLUB

1100 Prince Street

2nd Friday - Dinner 4th Friday - Meeting 7:00 pm - Lions Den

President Shirley Wilson 902-895-9195 Secretary Janie Daye 902-897-2548

NEW GERMANY & AREA LIONS CLUB 2nd Wednesday - Dinner 6:30 pm 4th Wednesday-BOD & Business Anglican Church Hall 5311 Hwy. #10 4 Days Notice

BARRINGTON AREA LIONS CLUB

Meets 2nd & 4th Wednesdays at Lions Community Hall 7:30 p.m. Both Dinner Meetings Secretary– Robert Hopkins 902-637-7227(C)

Printed by The Print 5hop A division of the Anchor Industries Society located in the Sackville Business Park 61 Glendale Ave., Lr. Sackville N.S., B4C-3J4 (902)865-1651



The Armdale Fairview Rockingham (AFR) Lions club, with the assistance of the 2632 Halifax West Army Cadet Corps (of whom they sponsor), raised a total of \$1,682 in this year's 18th Annual Road Toll. This was held on Saturday, September 14th, at the intersections of the Tim Hortons/McDonalds eateries, 278 Lacewood Drive. It should be noted that AFR Lions has donated in excess of \$24,000 since 2001.

AYLESFORD & DISTRICT LIONS CLUB 2160 Hwy 1, Auburn, NS 902-847-9374



CANNING DISTRICT LIONS CLUB

King Lion George Mapplebeck Sec. Violet Mapplebeck 902-823-3023 Visitation Lion George Mapplebeck 902-582-3023



2nd & 4th Tuesday - 6:30 p.m. 2nd Tuesday Dinner Meeting Canning Lions Hall 72 hours prior notice

LAKE ECHO LIONS CLUB

3168 Hwy #7, Lake Echo **Home To Lake Echo Lioness** Home Club of PCST John Macfie Home Club of PDG Sharon Dykman Meetings 1st & 3rd Thursdays 7:30 KL Kipper Summers 902-266-5454 Secretary PDG Lion Sharon Dykman





4th Wednesday 7:00 p.m. SUPPER **King Lion Al Blades** 902-384-2277 Secretary Gerry Walker Bicentennial 902-384-2183 Theatre gdwalker@ns.sympatico.ca







ST. MARY'S DISTRICT LIONS CLUB

72 Hours

Notice

Both Dinner Meetings 2nd & 4th Thursdays 7:00 pm Lions Hall 7996 Rte #7 Sherbrooke 72 hours notice 902-522-2949





Т Η

E

GOES TO...





COLDBROOK & DISTRICT LIONS CLUB



902-679-8304

Huntington Hayes Recreation Centre 2nd & 4th Wednesday - 7:00 pm **Require 48 Hours Notice** HOME CLUB OF **PDG Wayne Little** Secretary Karen Clarke President John Barrett 902-538-8402

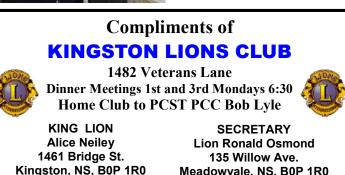


PICTOU& AREA LIONS CLUB 2nd & 4th Wednesday 7:00 pm **No Dinner Meetings Pictou Community** New Horizons 14 Kempt Rd. Pictou

Preston & Area Lions Club East Preston Rec. Centre 24 Brooks Drive 1st & 3rd Tuesday 7:00pm **KL Ann Diggs** 902-435-7208 Sec. Lesley Hinds-Colley 902-435-1196

Meadowvale, NS, B0P 1R0

902-765-3063



Nova Scotia Lion Page 6 September/October 2019

902-848-6225

Fall Cabinet Meeting

















Bedford Lions Club

LeBrun Centre, 36 Holland Ave., Bedford Phone: 902-835-0862 1st Business & 3rd (Dinner) Thursday—7 pm Dinner Meetings Club Jan. Feb. March 3rd Thursday only.



President Jamie Harper harper@smallducks.com

Secretary: Martin Forshaw mforshaw1@yahoo.com

EASTERN PASSAGE COW BAY LIONS CLUB

65 Hornes Road 1st Monday - Business – 7:00 p.m. 3rd Monday - Dinner - 7:00 p.m. Home Club of PDG Rhonda Trickett & PCC Peter Reid

President: PCC Peter Reid 902-463-8910 Secretary: PDG Rhonda Trickett 902-463-8910

Club Point Standings for the Month of September 2019

Schery. - 0 0 2 2 0 0 0 2 2 0 </th <th></th> <th><u>LIUD</u></th> <th>10</th> <th><u>1111 t</u></th> <th>Star</th> <th>Ium</th> <th><u>go 1</u></th> <th>υιι</th> <th></th> <th>1011</th> <th>ui u</th> <th></th> <th>μι</th> <th>muv</th> <th></th> <th>019</th> <th></th> <th></th> <th></th>		<u>LIUD</u>	10	<u>1111 t</u>	Star	Ium	<u>go 1</u>	υιι		1011	ui u		μι	muv		019			
State State <th< td=""><td>ZONE 1</td><td>ΤΟΤΑΙ</td><td>1</td><td>2</td><td>3</td><td></td><td>5</td><td>6</td><td>7</td><td>g</td><td>٥</td><td>10</td><td>11</td><td>12</td><td>13</td><td>14</td><td>15</td><td>16</td><td>τοται</td></th<>	ZONE 1	ΤΟΤΑΙ	1	2	3		5	6	7	g	٥	10	11	12	13	14	15	16	τοται
chack Paint a b a b< b b b b b b b b b b b b b b b b b b <t< td=""><td></td><td></td><td>0</td><td></td><td></td><td></td><td></td><td></td><td></td><td></td><td></td><td></td><td></td><td></td><td></td><td></td><td></td><td></td><td>-</td></t<>			0																-
Disk By Disk By <t< td=""><td></td><td></td><td></td><td></td><td></td><td></td><td></td><td></td><td></td><td></td><td></td><td></td><td></td><td></td><td></td><td></td><td></td><td></td><td></td></t<>																			
Deex Description: Descript	Glace Bay	- V								- ×					•	•			
Subscience Sub D <t< td=""><td>New Waterford</td><td></td><td></td><td></td><td></td><td></td><td></td><td></td><td></td><td></td><td></td><td></td><td></td><td></td><td></td><td></td><td></td><td></td><td></td></t<>	New Waterford																		
CalceleConditional </td <td>Sydney</td> <td></td> <td>0</td> <td>0</td> <td></td> <td>0</td> <td>0</td> <td>0</td> <td>25</td> <td>0</td> <td>0</td> <td>0</td> <td>20</td> <td>240</td> <td>0</td> <td>0</td> <td>0</td> <td>0</td> <td></td>	Sydney		0	0		0	0	0	25	0	0	0	20	240	0	0	0	0	
Addgerinh yis D Part D <thd< th=""> D D <</thd<>	Whycocomaugh	205	0	0	25	0	0	0	0	0	0	0	20	0	0	0	0	0	250
Addgerinh yis D Part D <thd< th=""> D D <</thd<>	ZONE 2	ΤΟΤΑΙ	1	2	3	1	5	6	7	8	٥	10	11	12	13	14	15	16	τοται
Careles Nat n D S D D D D<		-																	
unusphe n </td <td></td> <td></td> <td></td> <td>020</td> <td></td> <td><u> </u></td> <td></td> <td></td> <td></td> <td>- ×</td> <td></td> <td></td> <td></td> <td></td> <td></td> <td>× ×</td> <td><u> </u></td> <td></td> <td></td>				020		<u> </u>				- ×						× ×	<u> </u>		
Six Margin G D <thd< td=""><td></td><td></td><td></td><td></td><td></td><td></td><td></td><td></td><td></td><td></td><td></td><td></td><td></td><td></td><td></td><td></td><td></td><td></td><td></td></thd<>																			
CDNE A 10 Ka 1 2 3 4 5 6 7 8 9 10 11 12 13 14 15 10 17/18 Obtest 10 10 10 10 10 10 10 100 <t< td=""><td>St. Marv's</td><td></td><td></td><td></td><td></td><td></td><td></td><td></td><td></td><td></td><td></td><td></td><td></td><td></td><td></td><td></td><td></td><td></td><td></td></t<>	St. Marv's																		
Andersi Side D <thd< td=""><td>St. Peter's</td><td>0</td><td>0</td><td>0</td><td>0</td><td>0</td><td>0</td><td>0</td><td>0</td><td>0</td><td>0</td><td>0</td><td>0</td><td>0</td><td>0</td><td>0</td><td>0</td><td>0</td><td>0</td></thd<>	St. Peter's	0	0	0	0	0	0	0	0	0	0	0	0	0	0	0	0	0	0
Andersi Side D <thd< td=""><td>ZONE 24</td><td>ΤΟΤΑΙ</td><td>1</td><td>2</td><td>2</td><td></td><td>5</td><td>6</td><td>7</td><td></td><td>0</td><td>10</td><td>11</td><td>12</td><td>12</td><td>14</td><td>15</td><td>16</td><td>TOTAL</td></thd<>	ZONE 24	ΤΟΤΑΙ	1	2	2		5	6	7		0	10	11	12	12	14	15	16	TOTAL
Other -0 0 <td></td> <td>_</td> <td></td>		_																	
Parasecon o O O O O<						- ×										× ·		v v	
Soundial Diliti Dia Dia <thdia< th=""> <</thdia<>																			
CDNE 30 TOTAL 1 2 3 4 5 6 7 8 9 10 11 12 13 14 16 16 10 </td <td>Sprinahill 2011</td> <td>760</td> <td>110</td> <td>200</td> <td>25</td> <td>0</td> <td>300</td> <td>100</td> <td>0</td> <td>0</td> <td></td> <td>50</td> <td>40</td> <td>180</td> <td>0</td> <td>0</td> <td>0</td> <td>0</td> <td>1790</td>	Sprinahill 2011	760	110	200	25	0	300	100	0	0		50	40	180	0	0	0	0	1790
Delaw O <td></td> <td></td> <td></td> <td></td> <td></td> <td></td> <td>_</td> <td></td> <td>_</td> <td></td>							_		_										
Rowhoh a b< b b																			
Sindaron and and and bit and models and bit and models and bit and models		-																	
Istance 0 0 0 0 <td></td>																			
ZDNE 4 TOTAL 1 2 2 4 5 6 7 8 9 10 10 12 13 14 15 16 17 Corparity 480 0 00 <td< td=""><td></td><td></td><td></td><td></td><td></td><td></td><td></td><td></td><td></td><td></td><td></td><td></td><td></td><td></td><td></td><td></td><td></td><td></td><td></td></td<>																			
Characterook c k0 0 25 0 <		Ĭ										- V							
Endiest 340 0. 2.0 2.0 2.0 2.0 2.0 2.0 2.0 2.0 0.0<	ZONE 4	TOTAL	1	2	3	4	5	6	7	8	9	10	11	12	13	14	15	16	TOTAL
Millord 335 50 0	Chezzetcook	V	140																
Mag. Hin S0 0 N0 25 0 100 0 25 0 20 300 0 0 0 0 55 Mag. Val Mark Mark Mark <thm< td=""><td>Enfield</td><td></td><td></td><td></td><td></td><td></td><td></td><td></td><td></td><td></td><td></td><td></td><td></td><td></td><td></td><td></td><td></td><td></td><td></td></thm<>	Enfield																		
Mate, Val. 440 0 <t< td=""><td></td><td></td><td></td><td></td><td></td><td></td><td></td><td></td><td></td><td></td><td></td><td></td><td></td><td></td><td></td><td></td><td></td><td></td><td></td></t<>																			
Sheel Halbour APP O																			
Shubensade 865 0. 20 0.																			
Tano 140 0 25 25 0 75 50 20 20 20 0 0 <th< td=""><td></td><td></td><td></td><td></td><td></td><td></td><td></td><td></td><td></td><td></td><td></td><td></td><td></td><td></td><td></td><td></td><td></td><td></td><td></td></th<>																			
Canning 373 0 250 0 0 25 0 25 0 25 0 25 0 300 0			0			0	-100		25	0		50			100	0	0	0	
Canning 373 0 250 0 0 25 0 25 0 25 0 25 0 300 0							_		_								. –		
Hantsport 198 0 0 10 125 15 0 25 60 40 300 160 0 0 0 244 Norw Minas 423 0 50 25 0 0 0 0 25 0 25 50 20 180 0 <td></td> <td>_</td> <td></td>		_																	
New Mines. 133 0 150 75 0 20 25 0 25 0 26 100 0																•			
Port Villama 425 0 50 75 0 20 100 20 100 0 0																			
Windsor 880 0																			
Watchille 1150 0 300 25 0 100 125 25 0 60 40 300 20 0 <td></td>																			
ZONE 6 TOTAL 1 2 3 4 5 6 7 8 9 10 11 12 13 14 15 16 TOTAL Aylesford 50 0 0 0 0 125 25 0	Wolfville																		
Aylesford So 0 0 0 125 25 0 0 0 20 300 140 0 0 0 660 Berwick 1000 210 225 25 0 0 55 20 40 300 0 0 0 134 Caldbrook 400 0 150 25 0							_		_								. –		
Berneck 365 410 150 25 0 0 100 200 0 0 0 0 0 0 0 0 0 0 0 0 1242 Coltbrook 1000 210 252 20 0 0 220 20 0																			
Caldbrook 1000 210 225 75 0 0 125 20 40 300 125 0 0 2120 Kenbile 440 0 252 25 0 0 0 255 0 0 0 0 0 0 2135 ZONE 7 TOTAL 1 2 3 4 5 6 7 8 9 10 11 12 13 14 15 16 TOTAL Annapolis Royal 123 100 25 0 0 100 25 0 26 10 11 12 13 14 15 16 77 18 9 10 11 12 0 0 125 10 30 240 10 11 12 13 14 15 16 77 18 9 10 11 12 13 14 15 16 75 10																			
Kentoline 440 0 150 25 0 0 0 50 0 240 0																			
Kinoston 1375 0 225 25 0 26 50 20 30 150 10 0 0 2195 ZONE 7 TOTAL 1 2 3 4 5 6 7 8 9 10 11 12 13 14 15 160 70TAL Anapolis Royal 1235 0 275 2 0 0 100 25 0 25 0 20 60 20 60 0 0 0 0 100 100 25 0 125 0 25 0 25 0 25 0 26 0 20 0 </td <td></td>																			
ZONE 7 TOTAL 1 2 3 4 5 6 7 8 9 10 11 12 13 14 15 16 TOTAL Annapolis Royal 1235 100 275 25 0 <td></td>																			
Annapolis Royal 123 100 27 25 0 0 25 50 40 300 30 0 0 0 205 Bridgetown 260 0																			
Bidgetown zeo o <th< td=""><td></td><td></td><td></td><td></td><td>-</td><td></td><td></td><td></td><td></td><td></td><td></td><td></td><td></td><td></td><td></td><td></td><td></td><td></td><td></td></th<>					-														
DeepBrookWaldec 885 0. 0. 0. 0. 125 50 20 300 0. 0. 0. 1765 Lawrencetown 1090 70 275 75 0. 0. 0. 0. 255 10 300 200 0.0 0. 11 12.0 70 0.0 1310 Middleton 1220 70 200 0.0 0.0 25 0.0 0.0 255 0.0 0.0 0.0 0.0 111 12 13 14 15 16 TOTAL Barrington 865 240 0.0 255 0.0 0.0 255 0.0 0.0 255 0.0 0.0 255 0.0 0.0 255 0.0 <t< td=""><td></td><td></td><td></td><td></td><td></td><td></td><td></td><td></td><td></td><td></td><td></td><td></td><td></td><td></td><td></td><td></td><td></td><td></td><td></td></t<>																			
Dighy 985 0 0 0 0 0 0 0 20 20 300 0 0 0 1325 Lawrencekown 1220 70 200 0 0 0 25 0 25 40 20 300 50 0 0 1950 Middleton 1220 70 200 2 0 0 25 0 25 0 0 20 300 50 0 0 1950 Barrington 845 240 0 25 0																			
Lawrencetown 1090 70 275 25 0 0 0 25 0 26 10 30 240 120 0 0 1910 Middleton 1220 70 200 0 0 0 25 0 25 40 20 300 50 0 0 0 1910 Barrington 845 240 0 25 0 0 0 25 0 <t< td=""><td></td><td></td><td></td><td></td><td></td><td></td><td></td><td></td><td></td><td></td><td></td><td></td><td></td><td></td><td></td><td></td><td></td><td></td><td></td></t<>																			
Middelon 120 70 200 0 0 0 25 40 20 300 50 0 0 0 1950 ZONE 8 TOTAL 1 2 3 4 5 6 7 8 9 10 11 12 13 14 15 164 TOTAL Barington 164 0 0 25 0																			
Barrington 845 240 0 25 0 0 0 0 0 0 0 1455 Meteghan 1640 0 0 25 0	Middleton																		
Barrington 845 240 0 25 0 0 0 0 0 0 0 1455 Meteghan 1640 0 0 25 0							_		_										
Meteghan 1640 0 0 25 0 0 25 0 0 20 40 300 0				2	3	4	5	6	7	8	9	10			13	14	15	16	
Publica 0 </td <td>Barrington</td> <td></td> <td></td> <td>0</td> <td>25</td> <td>0</td> <td>0</td> <td>0</td> <td>25</td> <td>0</td> <td>0</td> <td>0</td> <td></td> <td></td> <td>0</td> <td>0</td> <td>0</td> <td>0</td> <td></td>	Barrington			0	25	0	0	0	25	0	0	0			0	0	0	0	
Yarmouth 1240 0 300 0 0 125 0 0 25 0 30 300 25 0 0 0 2045 ZONE 9 TOTAL 1 2 3 4 5 6 7 8 9 10 111 12 13 14 15 16 TOTAL Bridgewater 1005 110 200 25 0 200 0 25 0																			
ZONE 9 TOTAL 1 2 3 4 5 6 7 8 9 10 11 12 13 14 15 16 TOTAL Bridgewater 1005 110 200 25 0 25 0 25 50 0 240 0 <td></td> <td>- V</td> <td></td> <td></td> <td></td> <td></td> <td></td> <td></td> <td></td> <td>- ×</td> <td></td> <td></td> <td></td> <td>- V</td> <td></td> <td>•</td> <td></td> <td></td> <td></td>		- V								- ×				- V		•			
Bridgewater 1005 110 200 25 0 25 0 25 50 0 240 0 0 0 0 1880 CBNRC 150 0																			
CBNRC 150 0 </td <td>ZONE 9</td> <td>TOTAL</td> <td>1</td> <td>2</td> <td>3</td> <td>4</td> <td>5</td> <td>6</td> <td>7</td> <td>8</td> <td>9</td> <td>10</td> <td>11</td> <td>12</td> <td>13</td> <td>14</td> <td>15</td> <td>16</td> <td>TOTAL</td>	ZONE 9	TOTAL	1	2	3	4	5	6	7	8	9	10	11	12	13	14	15	16	TOTAL
Liverpool 0	Bridgewater		110	200	25				25										
Lockport 370 0 0 25 0 100 0 25 0 0 0 300 0 0 0 820 Mahone Bay 1325 100 200 25 0 0 25 50 40 300 120 0 0 2210 New Germany 1275 0 300 20 300 10 0 0 0 2101 Riverport 565 0 200 25 0																			
Mahone Bay 1325 100 200 25 0 0 0 25 0 25 50 40 300 120 0 0 2210 New Germany 1275 0 300 0 0 0 0 0 25 0 0 300 110 0 0 0 2010 Riverport 565 0 200 0 </td <td></td>																			
New Germany 1275 0 300 0 0 0 0 25 0 0 300 110 0 0 0 2010 Riverport 565 0 200 25 0								- ×									<u> </u>		
Riverport 565 0 200 25 0 0 0 25 0 25 20 0 180 0 0 0 0 1040 Shelburne 0																			
Shelburne 0																			
ZONE 10 TOTAL 1 2 3 4 5 6 7 8 9 10 11 12 13 14 15 16 TOTAL Arm/Fair/Rock 925 0 200 0 0 0 25 0 20 60 0 0 0 1255 Beaverbank-Kinsac 1150 0 325 25 0 0 0 25 0 20 300 0 0 0 0 1365 Bedford 1040 0 150 25 0 -100 125 0																			
Arm/Fair/Rock 925 0 200 0 0 0 25 0 25 0 20 60 0 0 0 1255 Beaverbank-Kinsac 1150 0 325 25 0 0 0 25 0 25 0 20 300 0 0 0 1870 Bedford 1040 0 150 25 0 -100 125 0 0 25 0 40 60 0 0 0 0 1870 Bedford 00 0 05 25 0 -100 125 0 0 25 0 40 60 0 0 0 0 1870 Bedford 0																			TOTO
Beaverbank-Kinsac 1150 0 325 25 0 0 0 25 0 25 0 20 300 0 0 0 1870 Bedford 1040 0 150 25 0 -100 125 0 0 25 0 40 60 0 0 0 1365 Dalhousie Campus 0 <t< td=""><td></td><td>_</td><td></td><td></td><td></td><td></td><td></td><td></td><td></td><td></td><td></td><td></td><td></td><td></td><td></td><td></td><td></td><td></td><td></td></t<>		_																	
Bedford 1040 0 150 25 0 -100 125 0 0 25 0 40 60 0 0 0 0 1365 Dalhousie Campus 0 </td <td></td> <td></td> <td></td> <td></td> <td></td> <td>- ×</td> <td></td> <td></td> <td></td> <td></td> <td></td> <td></td> <td></td> <td></td> <td></td> <td>× ·</td> <td></td> <td></td> <td></td>						- ×										× ·			
Dalhousie Campus 0																			
Fail River 0 <th0< td=""><td></td><td></td><td></td><td></td><td></td><td></td><td></td><td></td><td></td><td></td><td></td><td></td><td></td><td></td><td></td><td></td><td></td><td></td><td></td></th0<>																			
Hubbards 245 0 0 25 0 0 25 0 0 50 20 0 0 0 365 Sackville 865 0 200 0 0 0 0 0 125 0 20 300 0 0 0 1510 Spryfield 845 0 225 25 0 0 0 25 0 20 125 0 20 120 0 0 0 1335 St Marcaret's Bav 395 0 0 0 0 0 0 0 0 0 0 0 0 0 0 0 395 ZONE 11 TOTAL 1 2 3 4 5 6 7 8 9 10 11 12 13 14 15 16 TOTAL Cole Harbour 50 0 0 0 0 0 0 0 0 0 0 0 0 0 0 0 0																			
Sackville 865 0 200 0 0 0 0 125 0 20 300 0 0 0 1510 Spryfield 845 0 225 25 0 0 0 25 00 25 50 20 120 0 0 0 0 1335 St Marcaret's Bay 395 0	Hubbards																		
Spryfield 845 0 225 25 0 0 25 0 25 50 20 120 0 0 0 1335 St Margaret's Bay 395 0 0 0 0 0 0 0 0 0 0 0 0 0 0 1335 ZONE 11 TOTAL 1 2 3 4 5 6 7 8 9 10 11 12 13 14 15 16 TOTAL Cole Harbour 50 0	Sackville	865		200	0	0	0	Ö	0	0	125	0	20	300	0	0	0	0	1510
ZONE 11 TOTAL 1 2 3 4 5 6 7 8 9 10 11 12 13 14 15 16 TOTAL Cole Harbour 50 0	Sprvfield	845		225		<u> </u>								120					1335
Cole Harbour 50 <	St Margaret's Bay	395	0	0	0	0	0	0	0	0	0	0	0	0	0	0	0	0	395
Cole Harbour 50 <		TOTAL	1	2	2		5	6	7	Q	0	10	11	12	12	14	15	16	ΤΟΤΑΙ
Dartmouth 0								-			-								
EasternPas/Cow Bay 890 0 325 25 0 -100 0 25 0 25 50 30 300 0 0 0 1570 Lake Echo 1140 0 275 0 0 125 25 0 25 40 0 300 0 0 0 1930															•	•			
Lake Echo 1140 0 275 0 0 0 125 25 0 25 40 0 300 0 0 0 0 1930		0																	
	Lake Echo																		
	Preston																		

Club Point Standings for the Month of October 2019

		<u>D</u>			and			<u>the</u>				Uct	-		-			
ZONE 1	TOTAL	1	2	3	4	5	6	7	8	9	10	11	12	13	14	15	16	TOTAL
Baddeck	1080	0	200	0	0	0	0	0	0	25	0	20	120	0	0	0	0	1445
Cabot Trail	0	0	0	0	0	0	0	0	0	0	0	0	0	0	0	0	0	0
Glace Bay	520	0	200	0	0	0	0	0	0	0	0	30	60	0	0	0	0	810
New Waterford	0	0	0	0	0	0	0	0	0	0	0	0	0	0	0	0	0	0
Sydney	310	0	0	0	0	0	0	0	0	0	0	20	0	0	0	0	0	330
Whycocomaugh	250	0	0	25	0	0	0	0	0	0	0	20	60	40	0	0	0	395
ZONE 2	TOTAL	1	2	3	4	5	6	7	8	9	10	11	12	13	14	15	16	TOTAL
Antigonish	1505	120	0	25	0	0	0	25	0	25	0	20	300	40	0	50	0	2110
Canso	955	0	0	25	0	0	0	25	0	0	0	40	240	0	0	20	0	1305
Louisdale	0	0	0	0	0	0	0	0	0	0	0	0	0	0	0	0	0	0
St. Mary's	20	0	150	0	0	0	0	0	0	25	0	20	0	0	0	0	0	215
St. Peter's	0	0	0	0	Ő	0	0	0	0	0	0	0	0	0	0	Ő	0	0
ZONE 3A	TOTAL	1	2	3	4	5	6	7	8	9	10	11	12	13	14	15	16	TOTAL
Amherst	1205	0	0	0	0	0	0	0	0	0	0	40	0	0	0	0	0	1245
Oxford	1203	0	0	0	0	0	0	0	0	0	0	0	0	0	0	0	0	0
	0	0	0	0	0	0	0	0	0	0	0	0	0	0	0	0	0	0
Parrsboro	-																	
Springhill 2011	1790	150	200	25	0	0	125	25	0	25	50	40	120	0	0	0	0	2550
ZONE 3B	TOTAL		2	3	4	5	6	7	8	9	10	11	12	13	14	15	16	TOTAL
Pictou	0	0	0	0	0	0	0	0	0	0	0	0	0	0	0	0	0	0
River John	0	0	0	0	0	0	0	0	0	0	0	0	0	0	0	0	0	0
Stellarton	1440	130	200	25	0	0	0	25	0	25	0	20	300	0	0	50	0	2215
Tatamagouche	0	0	0	0	0	0	0	0	0	0	0	0	0	0	0	0	0	0
ZONE 4	TOTAL	1	2	3	4	5	6	7	8	9	10	11	12	13	14	15	16	TOTAL
Chezzetcook	240	10	0	25	0	0	0	25	0	25	50	20	60	0	0	50	0	505
Enfield	705	100	200	25	0	-100	0	25	0	25	0	20	180	0	0	0	0	1180
Milford	385	0	0	0	0	0	0	0	0	0	0	0	0	0	0	0	0	385
Musq. Hbr	545	0	0	0	0	0	0	0	0	0	0	20	240	0	0	0	0	805
Musq. Val	440	0	200	25	0	0	0	25	0	25	0	20	180	0	0	0	0	915
Sheet Harbour	470	0	0	25	0	0	0	25	0	0	0	20	0	0	0	0	0	540
Shubenacadie	1170	0	0	0	0	0	0	0	0	0	0	0	0	0	0	0	0	1170
Truro	2265	125	200	25	0	100	125	25	0	25	50	40	300	80	0	50	0	3410
ZONE 5	TOTAL	1	200	3	4	5	6	7	8	9	10	11	12	13	14	15	16	TOTAL
Canning	1020	0	0	0	0	0	0	0	0	0	0	20	0	0	0	0	0	1040
Hantsport	2445	110	200	25	0	0	125	25	0	25	50	40	300	30	0	0	0	3375
	1850			25	0	0	125	25	0	25	50	20	0	50	0	0	0	2350
New Minas		30	150										240		0	0	0	
Port Williams	750	70	0	25	0	0	0	25	0	25	0	20		0	-			1155
Windsor	880	150	0	0	0	0	0	0	0	0	0	0	0	0	0	0	0	1030
Wolfville	2160	0	200	25	0	0	125	25	0	25	50	30	300	65	0	50	0	3055
ZONE 6	TOTAL	1	2	3	4	5	6	7	8	9	10	11	12	13	14	15	16	TOTAL
Aylesford	660	150	0	0	0	0	0	0	0	0	0	0	0	0	0	0	0	810
Berwick	1345	150	150	25	0	0	0	25	0	0	50	20	300	0	0	0	0	2065
Coldbrook	2120	0	200	25	0	100	125	25	0	25	50	40	240	25	0	0	0	2975
Kentville	930	0	150	25	0	0	0	25	0	0	50	0	240	0	0	0	0	1420
Kingston	2195	0	200	25	0	-200	0	25	0	25	50	20	300	70	0	50	0	2760
ZONE 7	TOTAL	1	2	3	4	5	6	7	8	9	10	11	12	13	14	15	16	TOTAL
Annapolis Royal	2205	150	200	25	0	300	100	25	0	25	50	40	300	70	0	50	0	3540
Bridgetown	140	150	0	25	0	0	0	25	0	25	50	20	60	0	0	0	0	495
DeepBrookWaldec	1765	0	0	0	0	0	0	0	0	0	0	20	0	0	0	0	0	1785
Digby	1325	110	200	25	0	0	0	25	0	25	20	20	300	0	0	0	0	2050
Lawrencetown	1910	150	200	25	0	0	0	25	0	25	10	20	240	40	0	50	0	2695
Middleton	1950	70	200	0	0	0	0	25	0	25	50	20	0	50	0	50	0	2440
ZONE 8	TOTAL	1	2	3	4	5	6	7	8	9	10	11	12	13	14	15	16	TOTAL
Barrington	1455	0	200	0	0	0	0	0	0	25	0	20	240	80	0	0	0	2020
Meteghan	2080	-	200	25	0	0	0	25	0	25	50	40	300	0	0	0	0	2745
Pubnico	0	0	0	0	0	0	0	0	0	0	0	0	0	0	0	Ő	0	0
Yarmouth	2045	0	200	25	0	-100	125	25	0	25	0	40	300	15	0	0	0	2700
ZONE 9	TOTAL	1	200	3	4	5	6	7	8	9	10	11	12	13	14	15	16	TOTAL
Bridgewater	1880		200	25	0	0	0	25	0	25	50	20	120	0	0	50	0	2525
CBNRC	150		0	0	0	0	0	0	0	0	0	0	0	0	0	0	0	150
Liverpool	130	0	0	0	0	0	0	0	0	0	0	0	0	0	0	0	0	0
Lockport	820		0	0	0	0	0	0	0	0	0	20	0	0	0	0	0	840
Mahone Bay					0	0	0		0	25	50	40	300	200	0	50	0	3235
	2210		200	25		0	0	25			0		240		0	<u> </u>		
New Germany	2010	0	200	0	0	-	-	0	0	25	-	0	-	400	-	-	0	2875
Riverport	1040		200	25	0	-400	0	25	0	25	0	20	120	0	0	50	0	1215
Shelburne	0	0	0	0	0	0	0	0	0	0	0	0	0	0	0	0	0	0
ZONE 10	TOTAL	1	2	3	4	5	6	7	8	9	10	11	12	13	14	15	16	TOTAL
Arm/Fair/Rock	1255	150	300	0	0	0	0	25	0	25	0	30	60	0	0	50	0	1895
Beaverbank-Kinsac	1870	60	0	25	0	0	0	25	0	0	0	20	240	0	0	50	0	2290
Bedford	1365	30	150	25	0	100	125	25	0	25	50	40	180	0	0	50	0	2165
Dalhousie Campus	0	0	0	0	0	0	0	0	0	0	0	0	0	0	0	0	0	0
Fall River	260	150	0	25	0	0	0	25	0	0	0	20	0	0	0	0	0	480
Hubbards	365	0	0	25	0	0	0	25	0	0	40	20	0	0	0	0	0	475
Sackville	1510		200	25	0	0	0	25	0	25	50	40	300	50	0	50	0	2425
	-	150	300	25	0	0	0	25	0	25	30	20	240	80	0	50	0	2280
	1335			0	0	0	0	0	0	25	0	20	180	0	0	0	0	670
Spryfield	1335	0						7			10							
Spryfield St Margaret's Bay	395	0	50 2	3	4	5	6			I 4		1 11	12	13	14	15	16	I TOTAL I
Spryfield St Margaret's Bay ZONE 11	395 TOTAL	1	2	3	4	5	6		8	9		11	12	13	<u>14</u>	15	16	TOTAL 50
Spryfield St Margaret's Bay ZONE 11 Cole Harbour	395 TOTAL 50	1 0	2 0	0	0	0	0	0	0	0	0	0	0	0	0	0	0	50
Spryfield St Margaret's Bay ZONE 11 Cole Harbour Dartmouth	395 TOTAL 50 0	1 0 0	2 0 0	0	0 0	0	0 0	0	0	0	0	0	0 0	0	0 0	0	0	50 0
Spryfield St Margaret's Bay ZONE 11 Cole Harbour Dartmouth EasternPas/Cow Bay	395 TOTAL 50 0 1570	1 0 0 110	2 0 0 200	0 0 25	0 0 0	0 0 100	0 0 0	0 0 25	0 0 0	0 0 125	0 0 50	0 0 20	0 0 240	0 0 105	0 0 0	0 0 50	0 0 0	50 0 2620
Spryfield St Margaret's Bay ZONE 11 Cole Harbour Dartmouth	395 TOTAL 50 0	1 0 110 100	2 0 0	0	0 0	0	0 0	0	0	0	0	0	0 0	0	0 0	0	0	50 0



OCTOBER 2019

CLUBS

1.Meteghan	1640
2.Truro	
3.Hantsport	1395
4.Kingston	1375
5 New Minas	
6. Mahone Bay	
7.New Germany	1275
8.Yarmouth	1240
9.Annapolis Royal	1235
10. Middleton	

CLUBS

meaning to life.

VISITS

1.Hantsport	200
2. Lawrencetown	110
3.Kingston	.80
4. Bridgewater	50
5.LakeEcho	
6. Spryfield	50
7. Antigonish	
8. Coldbrook	
9. Barrington	30
10. ЕРСВ	
11. Truro	30
12. Yarmouth	30

TOP TWO ZONES

VISITS

1) Zone 7, Aug 2019 Avg. 934.17 2) Zone 8 Aug 2019 Avg. 931.25

JUNE 2019

TOP TWO ZONES



Zone 1.....197.50

Zone 2.....252

Zone 3A......335

Zone 3B.....278.33

Zone 7......934.17 Zone 8......931.25

Zone 9......586.25

Zone 10.....633.75

Zone 11.....520.00

ZONE AVERAGES

T.

 (\mathbf{L})

Stellarton & Area Lions Club

2nd & 4th Mondays at 6:30 pm RCAF Assn. Club 221 Ford St. President Rod Buell 1-902-752-0341 Secretary Stanley Holland 1-902-396-3567

Mahone Bay Area Lions Club Meetings 2nd Tuesday 7:30PM Mahone Bay Centre Dinner 4th Tuesday 7:00PM St. Martin's Church 7526 Hwy. #3

ARMDALE/FAIRVIEW/ ROCKINGHAM LIONSCLUB

Meeting 2nd & 4th Wednesdays - 6:45 p.m Both Dinner Meetings Jim's Fmily Restaurant 243 Bedford Highway Halifax, N.S.

RIVER JOHN LIONS CLUB

2nd & 4th Thursdays Lions Den 7:00 p.m. Welcome Lions Sec. Cheryl Frizzell 1-902-324-2695

Liverpool Lions Club Lions Hall 128 Gorham St. 2nd & 4th Mondays 7:00 P.M. Snacks Will Be Served Secretary Hughina Grant 1-902-354-2869

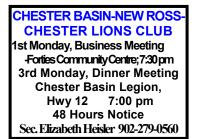
1) Zone 6, June 2019 Avg. 6334.00 2) Zone 7 June 2019 Avg. 4570.83 Helping others in need is not only a responsibility of the; it is what gives

Mollie Marti



Home of Four Fathers of Confederation 1st Tuesday - Business Meeting 3rd Tuesday - Dinner Meeting Lions Community Centre - 9 Electric Street King Lion Geoff Sidall Secretary Lion Phil Baxter 902-667-8977

Compliments CHEZZETCOOK & DIST. LIONS CLUB 1st Tues, 7:30 Business 3rd Tues, 7:00 Dinner Chezzetcook District Lions Community Centre 72 Hrs 902-889-2642



BRIDGEWATER LIONS CLUB

1st Tuesday 7:00 p.m. Dinner Meeting 3rd Tuesday 7:00 p.m. Business Meeting Meetings at: Oak Hill Fire Hall, 2104, Hwy 325, Whynot's Settlement. Two Kilometres from the Bridgewater Town limits.

King Lion - Bill Bruhm 902-543-7415 Secretary - Cindy Bruhm 902-543-7415



Lion Sec. Jeannine Maillet with her daughter Darcy Maillet. Darcey works for the local school board and administers the "School Plus" program in the schools. Her role is to identify the needs of the students & parents, then sourcing funding partners etc. She, along with her mother, Lion Jeannine (retired school teacher) have been instrumental in forming partnerships between our club andthe local schools.

This particular initiative encompassed the training of parents and their school children

in preparing meals, using slow cookers at home. This saves in the cost of meals and also provides great training for participants. The program paid for the slow cookers and the Lions provided the turkeys

LION MATT FROM THE GLACE BAY CLUB SELLING TICKETS ON A THANKSGIVING BASKET NEW WATERFORD LIONS CLUB 2nd Thursday 7:30pm Lions Den-Wheelchair Accessible 471 Mahon St. KL Joe Lynk Phone: 902-574-6413 Sec. Rudy Mullins Phone: 902-862-2730

Weymouth Lions Branch Club

3rd Monday Goodwin Hotel Dinner 6:00 pm Meeting 7:00 pm Please call ahead 902-837-4505

KENTVILLE LIONS CLUB

2nd & 4th Thursday 6:30 pm Lions Den, 78 River Street 2nd Thursday- Dinner Require 72 hours notice Tel. 902-697-2530

Wolfville & District Lions Club

36 Elm Avenue Wolfville, N.S. 1st & 3rd Thursdays at 7pm (Both Dinner Meetings) King Lion 902-542-3204 Secretary 902-456-1148

PUBNICO AREA LIONS CLUB

2nd & 4th Thursdays - 7:00 pm 2nd Thursday - Dinner Meeting Pubnico Area Lions Hall 48 hour notice Required Sec. 902-307-0440

MIDDLETON & DISTRICT LIONS CLUB Lions Hall 8921 Hwy 10 2nd Monday Business 4th Monday Dinner Meeting

KING LION George Gould 49 Old Runway Drive Nictaux NS, B0S 1P0 902-825-3740 SECRETARY Stuart Crawford 157 Vault Road, RR # 2 Kingston, NS, B0P 1R0 902-765-0033



SYDNEY LIONS CLUB

2nd Tuesday 7:00 pm Business 4th Tuesday 7:00 pm Dinner

Spanish River Seniors Club 1842 Kings Rd., Sydney River KL Bob Jardine 902-794-3892 Sec. Bob Bowins 902-564-4716 *"Serving our Community* for over 70 years"

Zone 1

Baddeck:

1.Donated to the purchase of eyeglasses for local person 2. Donated raised garden beds at the local Senior's Home (Alderwood)

Glace Bay:

1. Sold tickets on a thanksgiving basket

Sydney:

1.Collected eye glasses, hearing aids, used stamps, **CPAP** Machines 2. Ticket Sales

Whycocomagh:

1. Donated to Cape Breton Regional Hospital Foundation 2. Donated to local man travelling for cancer treatments

Zone 2 Antigonish: 1. Donate to ALS Society of Nova Scotia and New Brunswick 2. Donated to the RK Mac- Chezzetcook & District: **Donald Nursing Home**

Canso:

1. Donated to sponsor 2 Minor Hockey 2. Club supports Boy Scout

St. Mary's & District:

1.Club collects eyeglasses, stamps, hearing aids & CPAP machines every month.

2. Donated to participate in Halloween project at the historic village.

Zone 3A

Amherst: 1. Donated to the Arthritis foundation and the Red Cross 2. Visited sick Lion presented Life membership LCI (Ken Matix)

Springhill:

1. Provided groceries for a family of 5 who lost everything in a house fire. 2. Purchased and assembled 100 bags of candy to give out on Halloween.

Zone 3B

Stellarton:

1. Club donated to Stellarton Albions ball team to help with travel expenses. 2. Zone project with 3 clubs participating.

Zone 4: Enfield/Elmsdale:

1.Collected Eyeglasses and Supplied Medical aid 2.Volunteered help with the Community Supper

1. Hosted a Dance 2. Collected used eyeglasses, CPAP machines and hearing aids

Musquodoboit Harbour:

1.Donated to the Terry Fox Foundation 2.Helped a gentleman with a prescription



Musquodoboit Valley:

1. Transported seniors to appointments 2. Seniors Bingo held bi monthly at Valley View Villa.

Sheet Harbour:

1.Donation to Kidney Foundation, penny auction tickets to local teenager travel club. 2. Donation to the MS Society

Shubenacadie:

1. Lions Radio Bingo 2. Continue to loan out Patient Aids

Truro:

1.Purchased groceries for three families in need 2. Purchased two pairs of glasses for adult and child in need

Zone 5 Canning & District:

1. Donated to local paper that needed help 2. Provided help for eye doctor's appointment for individual

Hantsport:

1. Donation to Horton High School Equity Program 2. Provided family with food for Thanksgiving

New Minas:

1. Helped a student with tuition 2. Worked with and support girl guides at their breakfast

Port Williams:

1. Donation to the Terry Fox Run 2. Donation to Open Arms Resource

Wolfville:

1. Donated money to a mature student to help with transportation costs to school & medication 2. Donated our Hall to Kids Fest (Town of Wolfville Event)

Aylesford & District:

1.Donaion to Canadian Red Cross in memory of Deceased Lion Lawrence Hiltz 2. Donation for special glasses for needy person

Berwick:

1. Berwick Minor Baseball Banquet providing donation of hall and kitchen facilities and Lions help to serve 225 players and parents.

2. Donation to Campaign for Kids – 17th Annual Golf Tournament

Coldbrook:

1. Club donated to a needy person for a power bill 2. Club donated 2 used power lift chairs to 2 persons and delivered them.

Kingston:

1. Assisted senior client with eyeglasses 2. Kingston Lions Noon Luncheon, meal certificates donated to the Christmas Mommies & Daddies Telethon

Nova Scotia Lion

Page 12 September/October 2019

Zone 7 <u>Annapolis</u> Royal:

1. Purchased a pair of eyeglasses for a senior 2. Donation to help senior with heating oil

Bridgetown:

1.9 lions attended at special Baptist Chuch Service dedicated to Lions 2. Lions Host Big Breakfast

DeepBrook/Waldec:

1. Donation to the Lions Foundation of NS 2. Hold bingo (2) nights a week

Digby:

1. Donation for books to youth literacy group 2. Helped purchase for glasses for senior

Lawrencetown:

1. Purchased a special vest for local boy 2. Donation to Local elementary school (For their annual Christmas dinner and to help their cafeteria)

Middleton:

1.Helped 4 families with groceries after Hurricane 2. Donation to a SMILES fundraiser

Zone 8 **Barrington:**

1. (free hall rental) Fundraiser for medical emergency 2. Provide Safe Grad party and breakfast - yearly.

Meteghan:

1.Weymouth Lions Club donated to local food bank through Festival of Trees. 2. Sponsor local Monthly Blood Donor Clinic with snacks etc

Yarmouth:

1.Donation to a student with medical condition 2. Donation to help senior with transportation

<u>Zone 9</u>

Bridgewater: 1. Financial assistance to individuals needing eyeglasses, rent and power 2. Donation of IPADs to Pentz School, Hebbville Academy

Lockport:

1. Donation to assist local and son with eyeglasses 2. (1) lion helped senior with house cleaning

Mahone Bay:

1.Donation to Bayview Community School Break- 1. Host a pancake breakfast Program 2.Donation to the town of Mahone Bay for 5 red maple tree's

<u>*Riverport:*</u>

1. Donation to Riverport Electric to assist a community member 2. Donation to Salvation Army Christmas Appeal



Zone 10

A/F/R 1. Donation to LCIF: in commemoration of Canada's 100 Years of Lionism.

2. Chase the Ace at Bubba Ray's

Beaverbank/Kinsac:

1. Helping community member with yard work Program for three schools

Bedford:

1. Donation to Sandy Lake **Conservation Association** (SCLA) 2. Donation to a family as financial assistance following a recent death

FallRiver/RiverLake:

1. LWF Community Hall Board -Lions Liason -1 Lion for 1 hour = 1 hour 2. Local Craft Show - 3 Lions for 1 hour = 3 hours

Hubbards:

fast the first Saturday of each month 2. Host Octoberfest

Sackville:

1. Helped purchase glasses for someone in the community 2. Donation to help lady with medical expenses

Spryfield:

1. HRM Fire safety Books for distribution to schools 2.Grocey gift card for community member in need

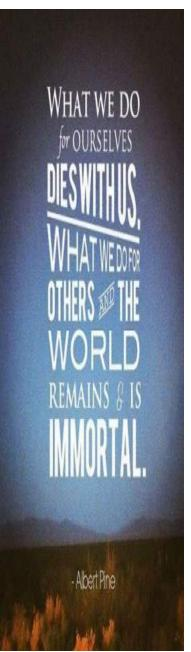
St. Margaret's Bay:

1. Contribute to a fund raiser for a ailing child in the community. 2. Contribute towards the purchase of AED for Sir John 'A'

<u>Zone 11</u>

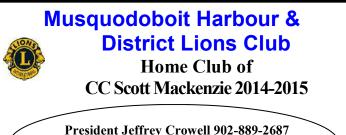
Eastern Passage/Cowbay:

1. Hold Monthly Bingo at Ocean View Manor 2. Donated to the Breakfast 2. Donation to Island View High Europe 2020



Nova Scotia Lion

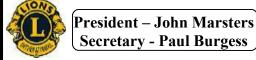
Page 13 September/October 2019



President Jeffrey Crowell 902-889-2687 Secretary Debra Hines 902-889-3411

WINDSOR & DISTRICT LIONS CLUB

Meets 2nd & 4th Monday Hants County Memorial Centre 2nd Monday - Business - 7:00 p.m. 4th Monday - Dinner - 7:00 p.m. **48 hours prior notice Sec. 902-798-0822**



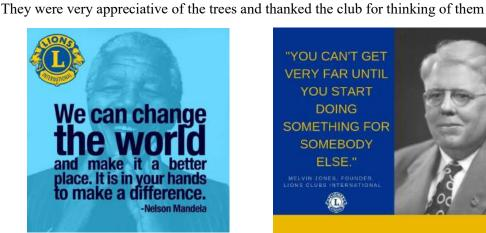
Secretary - Paul Burgess

LIONS CLUB 1st & 3rd Mondays 7:30 **Milford Recreation Hall KL Doug McGinley** 902-758-1927 Sect. Maureen Shields 902-802-3756

MILFORD & DISTRICT

SHEET HARBOUR LIONS CLUB **3rd Tuesday** Dinner-7:00 pm

KL - Janice Christie Secretary - Judith Graham



LIONS

of N.S

FOUNDATIO

"YOU CAN'T GET VERY FAR UNTIL YOU START DOING SOMETHING FOR SOMEBODY ELSE."

Lion Karel Deneve from the Lawrencetown Club showing some students of their local ele-

mentary class how to plant one of the trees that DG Debbie had given them at the DGO.



SHUBENACADIE LIONS CLUB Meets **3rd Thursday** 7:00 pm Legion, 42 Mill Village Road Shubenacadie

For Information or Donations Contact Lion Ken MacKenzie 999 Elizabeth Drive Kentville, N.S. B4N 4K6 902-679-3522

themackenzies@ns.sympatico.ca

DEEP BROOK/WALDEC LIONS CLUB 1st Wednesday - 7:00 p.m. Dinner Meeting 3rd Wednesday - 7:00 p.m. Business Meeting **Lions Community Centre** 948 Trunk #1, Deep Brook 902-638-3343 Pres: Kathy Thompson Sec: Cliff Thompson Home Club of PDG Evie Morine

Sponsors of 7 Dog Guides

Nova Scotia Lion Page 14 September/ October 2019

PARRSBORO LIONS CLUB

Dinner Meeting on the 3rd Thursday at 6:30 PM Lions Den at 210 King Street



72 Hours Notice Required <u>President</u> –Alexander Lich <u>Secretary</u> –David Howe 902-254-2346



Baby Tail Twister Lion Leslie Lawrence and KL Luke Ward watch Lion Drew Fraser as he tried to retrieve a \$5 bill stuck in the Lions head



Baby Lion Kim Beaumont, Lion Drew Fraser and Baby Lion Laura MacKinnon work on making Halloween treat bags for the annual Trunk or Treat service project



First place winners were from the Meteghan Lions, winning for the second year in a row. Total pin fall was 1798 Yarmouth Lions took second place with a total pin fall of 1736. Meteghan, Weymouth, Yarmouth, Spryfield, Kingston and Eastern Passage Cow Bay participated. Great day of bowling enjoyed by all.



Coldbrook

KL John presenting a \$1,500 check to Mark Andrew of Open Arms in Kentville

Enfield-Elmsdale & District Lions Club



Home Club of PCST Peter Jeffery PCST Ern Jarvis

President Perry Colley 902-220-7685 Secretary Maureen Jeffery 902-883-7018

CANSO LIONS CLUB 1st Wed. - Dinner Meeting

1st Wed. - Dinner Meeting 3rd Wed-Business Meeting Both at 6:30 pm Lions Den Phone: 902-366-2721

ANNAPOLIS ROYAL LIONS CLUB

Business - 2nd Monday Dinner - 4th Monday 6:30 for 7:00 p.m. Annapolis Royal Fire Hall 5 St. Anthony Street

ST. MARGARET'S BAY LIONS CLUB

1st & 3rd Thursdays at St. Margarets Arena 7:30pm Lions Mint Distributor for Nova Scotia C/O Rennie Smith 89 Wendybrook Dr. Tantallon, N.S., B3Z 4K1 902-826-2732

SHELBURNE

2nd Thursday Board 7:00pm 4th Thursday Supper 6:30pm 48 hours notice to President or Secretary

Beaver Bank- Kinsac Lions Club



40 Sandy Lake Road, Beaver Bank

Executive meeting-2nd Tuesday at 7:00

General meeting – 3rd Tuesday 7:00

KL Bob Trowsdale 902-441-6669 Sec. Ineke deGroot 902-865-9778

Join us for our Friday night suppers and socials starting at 6:00

BERWICK & DISTRICT LIONS CLUB Kings Mutual Century Centre, Berwick



Business Meeting-1st Thursday 7 pm Dinner Meeting-3rd Thursday 6:30 pm (72 hours notice please)



King Lion Robert Dunn Secretary Lin robertdunn@eastlink.ca 2014lindadorey 902-538-9092 902-538

Secretary Linda Dorey 2014lindadorey2@gmail.com 902-538-7882

Club Point Standings for the Month of June 2019

		lub			ptan		25 10	<u>) (11</u>			<u>n ot</u>			<u>201</u>				
ZONE 1	TOTAL	1	2	3	4	5	6	7	8	9	10	11	12	13	14	15	16	TOTAL
Baddeck	2745	0	200	25	0	0	0	25	0	0	0	20	25	0	0	0	0	3040
Cabot Trail	0	0	0	0	0	0	0	0	0	0	0	0	0	0	0	0	0	0
Glace Bay	1725	0	200	0	0	0	0	25	0	0	0	30	25	0	0	0	0	2005
New Waterford	0	0	0	0	0	0	0	0	0	0	0	0	0	0	0	0	0	0
Sydney	0	0	0	0	0	0	0	0	0	0	0	0	0	0	0	0	0	0
Whycocomaugh	990	0	50	25	0	0	0	0	0	0	0	20	0	0	0	0	0	1085
ZONE 2	TOTAL	1	2	3	4	5	6	7	8	9	10	11	12	13	14	15	16	TOTAL
Antigonish	4575	0	200	25	0	0	0	25	0	0	0	30	0	0	0	0	0	4855
Canso	4135	0	200	0	0	0	0	0	0	0	0	40	0	0	200	0	0	4575
Louisdale	0	0	0	0	0	0	0	0	0	0	0	0	0	0	0	0	0	0
St. Mary's	1530	0	0	0	0	0	0	0	0	0	0	20	0	0	200	0	0	1750
St. Peter's	0	0	0	0	0	0	0	0	0	0	0	0	0	0	0	0	0	0
ZONE 3A	TOTAL	1	2 200	3 25	4	5 200	6	7 25	8	9	10 40	11	12	13 0	14	15 0	16	TOTAL 6620
Amherst	5790	0			0		100	25	0		40	40 0	100 0		100	0	0	
Oxford Parrsboro	535	0	0	0	0	0	0	0	0	0	0	0	0	0	100 0	0	0	100 535
Springhill 2011	4625	0	200	25	0	0	100	0	0	50	30	40	75	10	0	0	0	5155
ZONE 3B	TOTAL	1	200	3	4	5	6	7	8	9	10	40	12	13	14	15	16	TOTAL
Pictou		0	0	0	4	0	0	0	0	0	0	0	0	0	0	0	0	
River John	440	0	0	0	0	0	0	0	0	0	0	0	0	0	200	0	0	640
Stellarton	4305	0	200	25	0	-200	0	25	0	0	0	20	50	20	0	0	0	4445
Tatamagouche	4303	0	0	0	0	0	0	0	0	0	0	0	0	0	0	0	0	0
ZONE 4	TOTAL	1	2	3	4	5	6	7	8	9	10	11	12	13	14	15	16	TOTAL
Chezzetcook	2230	0	100	25	0	0	0	25	0	0	0	20	0	0	200	0	0	2600
Enfield	2550	0	150	25	0	0	0	0	0	0	0	30	20	10	0	0	0	2785
Milford	340	0	0	0	0	0	0	0	0	0	0	0	0	0	0	0	0	340
Musq. Hbr	3355	0	0	0	0	0	0	0	0	0	0	20	30	0	200	0	0	3605
Musq. Val	3435	0	0	0	0	0	0	0	0	0	0	20	0	0	100	0	0	3555
Sheet Harbour	1835	0	50	0	250	100	0	0	0	0	0	20	10	0	200	0	0	2465
Shubenacadie	3115	0	200	25	100	0	0	25	0	0	0	20	50	0	200	0	0	3735
Truro	2390	0	200	25	200	0	0	25	0	0 0	40	20	85	0	200	Ő	0	3185
ZONE 5	TOTAL	1	2	3	4	5	6	7	8	9	10	11	12	13	14	15	16	TOTAL
Canning	2400	0	50	25	0	-200	0	25	0	50	0	0	50	0	200	0	0	2600
Hantsport	6895	0	250	25	0	0	0	25	0	300	50	40	120	0	0	0	0	7705
New Minas	3440	0	150	25	0	0	100	25	0	0	40	0	50	0	0	0	0	3830
Port Williams	2835	0	0	25	0	-200	100	25	0	0	0	30	75	0	200	0	0	3090
Windsor	40	0	0	0	0	0	0	0	0	0	0	0	0	0	100	0	0	140
Wolfville	8315	0	250	25	50	100	100	25	0	0	40	40	150	0	200	0	0	9295
ZONE 6	TOTAL	1	2	3	4	5	6	7	8	9	10	11	12	13	14	15	16	TOTAL
Aylesford	5645	0	200	25	0	0	0	25	0	0	0	0	50	20	200	0	0	6165
Berwick	4750	0	200	25	0	0	0	25	0	0	25	20	100	0	0	0	0	5145
Coldbrook	7250	0	0	0	0	0	0	0	0	0	0	40	0	0	0	0	0	7290
Kentville	3500	0	200	25	0	0	0	25	0	0	40	0	50	0	0	0	0	3840
Kingston	8280	0	200	25	0	100	100	25	0	0	40	40	200	20	200	0	0	9230
ZONE 7	TOTAL	0	0	0	0	0	0	0	0	0	0	0	0	0	0	0	0	TOTAL
Annapolis Royal	7240	50	250	25	0	0	150	25	0	50	25	40	30	10	200	0	0	8095
Bridgetown	20	0	0	0	0	0	0	0	0	0	0	0	0	0	100	0	0	120
DeepBrookWaldec	1545	0	0	0	0	0	0	0	0	0	0	0	0	0	100	0	0	1645
Digby	4480	150	250	25	0	-100	0	2525	0	0	20	30	125	0	0	0	0	7505
Lawrencetown	4915	100	200	25	50	0	0	25	0	0	30	30	50	0	100	0	0	5525
Middleton	3935	0	200	25	50	0	0	0	0	0	40	20	65	0	200	0	0	4535
ZONE 8	TOTAL	1	2	3	4	5	6	7	8	9	10	11	12	13	14	15	16	TOTAL
Barrington	4080	0	200	25	50	100	0	25	0	0	40	20	150	0	200	0	0	4890
Meteghan	4650		200	0	0	-100	0	0	0	0	50	30	125	0	200	0	0	5155
Pubnico	0	0	0	0	0	0	0	0	0	0	0	0	0	0	0	0	0	0
Yarmouth	5315	0	200	25	0	0	100	25	300	0	0	40	140	0	0	0	0	6145
ZONE 9	TOTAL	1	2	3	4	5 -100	6	7 25	8	9 50	10 30	11 20	12 50	13 0	14 0	15 0	16	TOTAL
Bridgewater CBNRC	4730 2110	0	250 0	25 0	0	-100	0	0	0	0	<u> </u>	20	0	0	100	0	0	5080 2230
Liverpool	2110	0	0	0	0	0	0	0	0	0	0	20	0	0	0	0	0	0
Liverpool	1960	0	300	25	0	0	0	25	0	0	10	20	40	10	200	0	0	2590
Lockport Mahone Bay	4120	0	300	25	100	-100	100	25	0	0	50	40	40	70	200	0	0	4905
New Germany	8755	0	300	25	200	-100	0	25	0	0	50	40	125	0	200	0	0	<u>4905</u> 9645
Riverport	4225	0	200	25	150	100	0	25	0	0	0	20	25	0	200	0	0	4970
Shelburne	775	0	0	0	0	0	0	0	0	0	0	0	0	0	200	0	0	975
ZONE 10	TOTAL	1	2	3	4	5	6	7	8	9	10	11	12	13	14	15	16	TOTAL
Arm/Fair/Rock	3420	0	250	0	0	0	0	0	0	0	0	20	10	0	0	0	0	3700
Beaverbank-Kinsac	4040	0	250	25	150	-200	0	25	0	0	0	20	50	0	200	0	0	4560
Bedford	5770	0	250	25	0	0	100	25	0	0	20	40	25	0	200	0	0	0
Dalhousie Campus	0	0	0	0	0	0	0	0	0	0	0	0	0	0	200	0	0	200
Fall River	50	0	0	0	0	0	0	0	0	0	0	0	0	0	0	0	0	50
Hubbards	200	0	200	25	0	600	350	25	0	0	25	20	50	0	200	0	0	1695
Sackville	7370	0	250	25	0	100	0	25	0	0	30	40	135	20	0	25	0	8020
Spryfield	3115	0	300	0	0	0	0	0	0	0	0	20	75	0	200	0	0	3710
St Margaret's Bay	3400	0	0	0	0	0	0	25	0	0	0	30	70	0	0	0	0	3525
ZONE 11	TOTAL	1	2	3	4	5	6	7	8	9	10	11	12	13	14	15	16	TOTAL
Cole Harbour	2995	0	200	25	50	-600	0	25	0	50	0	0	25	0	0	0	0	2770
Dartmouth	160		0	0	0	0	0	0	0	0	0	0	0	0	200	Ő	0	360
EasternPas/Cow Bay	6400	0	200	25	250	0	Ő	25	0	0	50	40	100	10	200	Ő	0	7300
Lake Echo	935	0	0	0	0	0	0	0	0	0	0	0	0	0	200	0	0	1135
Preston	270		0	0	0	0	0	0	0	0	0	0	0	0	100	0	0	370
1	. 2.0																	